

This project was made available through Community & Regional Economic Support (CARES) funding, in partnership with the Central Alberta Economic Partnership (CAEP)

SUPPORT

Community and Regional Economic Support Program



V 1.0 August 2019 © 2019 Clearwater County

Information in this document is subject to change without notice. Although all data is believed to be the most accurate and up-to-date, the reader is advised to verify all data before making any decisions based upon the information contained in this document.

Jerry Pratt Economic Development Officer

Clearwater County P.O. Box 550 4340 -47 Avenue

Rocky Mountain House, AB | T4T 1A4 Office: 403.845.4444 | Fax: 403.845.7330

Table of Contents

1.	DATA SOURCES	3
2.	INTRODUCTION	4
	2.1 Location2.2 Largest Employers2.3 Climate	7
3.	DEMOGRAPHICS	9
	 3.1 Population Size and Growth	10 13 16
4.	LABOUR FORCE	22
	 4.1 Key Indicators	23 26 27
5 .	TRANSPORTATION AND SHIPPING	31
	5.1 Highways5.2 Rail Services5.3 Airports	33
6.	TAXES AND UTILITIES	
	 6.1 Local Property Tax Rates 6.2 Federal and Provincial Income Tax Rates 6.3 Water/Wastewater and Waste Management 6.4 Electricity 6.5 Natural Gas 	35 37 39
7.	DEVELOPMENT RELATED FEES	43
	7.1 Building and Development Planning Fees	
8.	BUSINESS SUPPORT PROGRAMS AND SERVICES	
	 8.1 National and Provincial Support Organizations 8.2 Local/Regional Support 8.3 Education and Training 8.4 Financial and Real Estate Institutions 8.5 Local Media 8.6 Communications Infrastructure 	46 47 48 50
9.	TOURISM	52
10.	QUALITY OF LIFE	53
AD	10.1 Life Style	
ALI	PENDIX: FEDERAL AND PROVINCIAL ECONOMIC DEVELOPMENT SUPPORT PRO	10 6/WAXD

List of Tables

Table 1: Largest Private Sector Employers	7
Table 2: Largest Public Sector Employers	7
Table 3: Average Temperature and Precipitation, 2010-2019	8
Table 4: Population Change	9
Table 5: Age Distribution, 2019	12
Table 6: Total Individual Income Levels, 2019	13
Table 7: Employment Income Levels, 2018	14
Table 8: Households and Dwelling Attainability, 2018	15
Table 9: Mobility Rates, 2019	
Table 10: Knowledge of Official Languages, 2019	17
Table 11: Most Common Non-Official Languages Spoken, 2019	17
Table 12: Educational Attainment, 2019	
Table 13: Major Field of Study, Population Aged 15 Years or Older, 2019	21
Table 14: Labour Force Characteristics, 2019	
Table 15: Labour Force Characteristics by Age and Gender, 2019	22
Table 16: Labour Force by Occupation, by 2-digit NOCS code, 2019	24
Table 17: Labour Force by Industry, 2019	26
Table 18: General Wages by Occupation	27
Table 19: Where Clearwater County Resident Labour Force Works, 2016	29
Table 20: Place of Residence for Persons Working in Clearwater County, 2016	30
Table 21: Distance to Major Urban Centres	32
Table 22: Distance to Major US Border Crossings	32
Table 23: Regional Airports	
Table 24: Local Property Tax Rates, 2019	
Table 25: Corporate Taxes – General Corporation (2019 – 2020)	
Table 26: Corporate Taxes – Canadian Controlled (2019 – 2020)	36
Table 27: Sales Tax, Alberta	36
Table 28: Personal Income Tax, 2017-2018	36
Table 29: Landfill and Tipping Fees	37
Table 30: Commercial Rates	
Table 31: General and Large Service Rates, 2019	40
Table 32: Natural Gas Distribution - Service Rates	42
Table 33: Building and Development Planning Fees	43
Table 34: Nation-Wide Business Support	45
Table 35: Local, Regional and Provincial Business Support Networks	46
Table 36: Radio	
Table 37: Newspaper, Print or Online	
Table 38: Communications Infrastructure	
Table 39: Protective Services	
Table 40: Elementary and Secondary Schools	
Table 41: Recreation, Culture and Sports Facilities	58

List of Figures

Figure 1: Clearwater County Location Map	6
Figure 2: Temperature and Precipitation Averages, 2010-2019	8
Figure 3: Populaiton Over Time by Age Group, 2006 to 2019	10
Figure 4: Age Distribution Chart, 2019	11
Figure 5: Household Income Levels, 2018	14
Figure 6: Occupied Dwellings by Structure Type, 2019	15
Figure 7: Educational Attainment, Age Group 25-64, 2019	18
Figure 8: Major Field of Study, Population Aged 15 Years or Older, 2019	20
Figure 9: Labour Force by Occupation by 1-digit NOCS Code, 2019	23
Figure 10: Local Events and Festivals	60



A Snapshot of Clearwater County

Location

Clearwater County is a municipal district in west central Alberta. The county has a land area of 18,691.65 km² and comprises close to 99% of Census Division No. 9's land area of 18,921.38 km². Although the territory excluded is rather small in geographical area, it comprises the major population centre of Rocky Mountain House, which has one-third of Division No. 9's population, in addition to the communities of Caroline, Burnstick Lake and three Indian reserves.

On July 1, 2000, the name was changed from "Municipal District of Clearwater No. 99" to "Clearwater County".

Popular attractions to the area include:

- Rocky Mountain House Historic Site
- Historic minesite in Nordegg
- Canoeing, rafting and kayaking on Clearwater River and North Saskatchewan River

Alberta

2019 Estimated Population

4,522,106

Clearwater County's 2019 Estimated Population

12,225



215km	Edmonton
423km	Lethbridge
488km	Medicine Hat
464km	US Border Crossi

Demographics



POPULATION ESTIMATES

12,225 2019 11,933 2024 11,657

2029

MEDIAN & AVERAGE AGE





AGE PROFILE



5% 1 Year Mobility

Residents that moved to the area in the previous year



16%

5 Year Mobility

Residents that moved to the area in the past 5 years

HIGHEST EDUCATION LEVEL

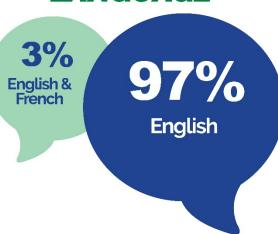
31%

Secondary

52% Post-secondary



LANGUAGE





Labour Force



Median Employment Income

\$35,886

\$48,190

Average Employment Income

\$60,659

ALBERTA AVERAGE **\$69,431** ALBERTA 71.8% - 69.2%

EMPLOYMENT

ALBERTA 66.7% - 63.2%

UNEMPLOYMENT

ALBERTA 7.1% - 8.8%

RESIDENT LABOUR FORCE EMPLOYMENT

TOP 5 INDUSTRIES**



Mining, Quarrying & Oil & Gas Extraction (14%)



Agriculture, Forestry, Fishing & Hunting (13%)



Construction (12%)



Retail Trade (8%)



Health Care & Social Assistance (6%)

TOP 5 OCCUPATIONS**



Trades, Transport & Equipment Operators (24%)



Management (16%)



Business, Finance & Administration (14%)



Sales & Service (13%)



Natural Resources, Agriculture & Related Production (9%)



1. DATA SOURCES

Please note that every effort has been made to use the most current data available. The major sources of information for this document are:



- The 2006, 2011, and 2016 Census from Statistics Canada;
- Government of Alberta Interpolated Weather Data Since 1961 for Alberta Townships; and
- SuperDemographics 2019 from Manifold Data Mining Inc.

The most recent Census was conducted in May 2016. SuperDemographics 2019 is the most up to date estimation of population characteristics, based on mathematical models that draw from various data sources.

Manifold Projection Method:

Manifold estimates demographic data annually, including population projections for 5 and 10 years in the future. Manifold methodologies are based on the following techniques:

- Enhanced cohort survival methods;
- Nearest neighbourhood and regression techniques; and
- Structural coherence techniques.

Manifold Data Sources include:	
Statistics Canada	Real Estate Boards/Companies
Health Canada	Canadian Bankers Association
Regional Health Ministries	Bank of Canada
Citizenship and Immigration Canada	Canada Post Corporation
Regional School Boards	Consumer and business directories books
Brisc International Inc.	Publications of hospitals, CMHC, BBM and partners
Flyer Distribution Association	Proprietary survey and research



2. INTRODUCTION

Clearwater County is a municipal district in west central Alberta, Canada in Division No. 9. It's northwest boundary is the Brazeau River. The municipal office is located in the Town of Rocky Mountain House. The county's 2016 census population was 11,947. The economy of the county is based on agriculture, oil and gas and forestry, with tourism increasing in importance in recent years.



Settlement history in Clearwater County extends back over 200 years and includes a long history of ingenuity and growth. Explorers and traders, such as David Thompson, had an entrepreneurial spirit that set the mould for this modern-day community. Although much has changed in the past century – with the addition of roads, buildings and industries - this area still retains its natural attractions and cultural treasures, offering opportunity to various industries and a wide-ranging community demographic. There are few regions in Canada as rich and diverse in natural beauty, resources, industry and culture as Clearwater County.





Developers and businesses move to Clearwater County to take advantage of a growing rural-urban community which is located along the south eastern slopes of the Rockies.

Key Economic Drivers

- 1. Mining, quarrying, and oil and gas extraction
- 2. Construction
- 3. Agriculture, forestry, fishing and hunting
- 4. Transportation, warehousing, & logistics
- 5. Manufacturing
- 6. Tourism and hospitality

Incentives for Businesses

- ✓ No business license required
- ✓ No provincial sales tax
- ✓ No payroll taxes
- ✓ No inventory taxes
- ✓ No off site levies

Heritage Presrvation Grant:

The Clearwater County Heritage Grant aims to support community efforts that will interpret, recognize or celebrate our local heritage: http://clearwater.municipalwebsites.ca/Editor/images/Documents/Communications/ /Grant Guidelines 2019.pdf

.

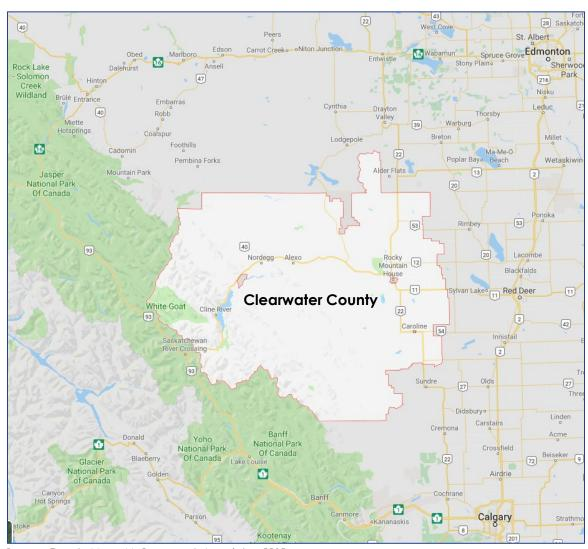


2.1 Location

Clearwater County is located 82 kilometres west of Red Deer along Highway 11. Alberta's two most populated urban areas, Edmonton and Calgary, are accessible via Highway 2, which runs north and south and intersects with Highway 11 and 11A at Red Deer.



Figure 1: Clearwater County Location Map



Source: Google Maps, McSweeney & Associates, 2019



2.2 **Largest Employers**

Tables 1 and 2 identify some of the largest private and public employers located in Clearwater County, the industries they operate in most commonly by North American Industry Classification System (NAICS) codes, and employment level.



Table 1: Largest Private Sector Employers

Name	Industry (NAICS Code)	# of Employees (approximate)
Pidherney's Inc.	237110, 2131	
Challand Pipeline Ltd	21311	
Bunch Projects	21311	
WPW Inc	21311	
West Fraser LVL	32121	
Foothills Tank Rentals	21311	

Source: Clearwater County, 2019

The following table provides the same information for the largest public sector employers located in Clearwater County.

Table 2: Largest Public Sector Employers

Name	Industry (NAICS Code)	# of Employees (approximate)
Alberta Health Services	62211	
Wildrose School Division	61111	
Alberta Agriculture & Forestry	91291	
Alberta Environment & Parks	91291	
Clearwater County	91391	
Alberta Health Services	62211	

Source: Clearwater County, 2019

Jerry Pratt: Economic Development Officer Office: 403.845.4444 | Fax: 403.845.7330 Email: JPratt@clearwatercounty.ca



2.3 Climate



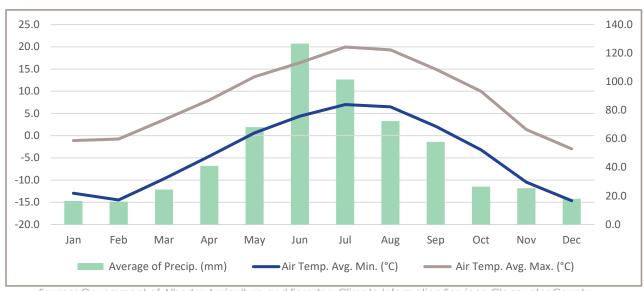
Clearwater County climatic data was retrieved from the Government of Alberta's Agriculture and Forestry Climate Information Services. Table 3 and Figure 2 illustrate average precipitation levels and temperatures.

Table 3: Average Temperature and Precipitation, 2010-2019

Temp. (°C)	Jan	Feb	Mar	Apr	May	Jun	Jul	Aug	Sep	Oct	Nov	Dec
Air Temp. Avg. Min. (°C)	-13	-14.5	-9.7	-4.6	0.6	4.4	7.0	6.5	2.1	-3.2	-10.5	-14.6
Air Temp. Avg. Max. (°C)	-1.1	-0.7	3.6	8.0	13.3	16.4	20.0	19.3	14.9	10.0	1.4	-3.0
Average of Precip. (mm)	16.5	16.1	24.4	41.0	68.2	126.6	101.5	72.4	57.9	26.4	25.4	18.0

Source: Government of Alberta: Agriculture and Forestry: Climate Information Services https://agriculture.alberta.ca/acis/township-data-viewer.jsp

Figure 2: Temperature and Precipitation Averages, 2010-2019



Source: Government of Alberta: Agriculture and Forestry: Climate Information Services, Clearwater County https://agriculture.alberta.ca/acis/township-data-viewer.isp



3. DEMOGRAPHICS

3.1 Population Size and Growth

The Clearwater County population was on a growing trend up until the 2016 Statistics Canada census. The community grew, on average, by 1.3% every four years between 2006-2016. In comparison, the population in Alberta grew by approximately 11.2% every four years.



Table 4: Population Change

Population	2006	2011	2016	2019	2024	2029
Clearwater	11,826	12,278	11,947	12,225	11,933	11,657
% Change	2.8%	3.8%	-2.7%	/	-2.4%	-2.3%
	2006	2011	2016	2019	2024	2029
Alberta	3,290,350	3,645,257	4,067,175	4,522,106	5,041,244	5,619,979
% Change	10.6%	10.8%	11.6%	/	11.5%	11.5%

Source: the 2006 to 2016 data is from Statistics Canada Census and 2019 to 2029 data is from Manifold SuperDemographics. Note that the two sources are not directly comparable since Statistics Canada is based on a survey and Manifold data is based on an estimation method.

Figure 3 and 4 illustrate the changing and current age profile of Clearwater County's population. According to Figure 3, the largest decline in population in the county was for persons ages 40 to 50 years old. According to Figure 4, Clearwater has fewer residents ages 20 to 50, and more residents 50 and older than Alberta.



1,200
1,000
800
400
200

1,000

1,000

1,000

1,000

1,000

1,000

1,000

1,000

1,000

1,000

1,000

1,000

1,000

1,000

1,000

1,000

1,000

1,000

1,000

1,000

1,000

1,000

1,000

1,000

1,000

1,000

1,000

1,000

1,000

1,000

1,000

1,000

1,000

1,000

1,000

1,000

1,000

1,000

1,000

1,000

1,000

1,000

1,000

1,000

1,000

1,000

1,000

1,000

1,000

1,000

1,000

1,000

1,000

1,000

1,000

1,000

1,000

1,000

1,000

1,000

1,000

1,000

1,000

1,000

1,000

1,000

1,000

1,000

1,000

1,000

1,000

1,000

1,000

1,000

1,000

1,000

1,000

1,000

1,000

1,000

1,000

1,000

1,000

1,000

1,000

1,000

1,000

1,000

1,000

1,000

1,000

1,000

1,000

1,000

1,000

1,000

1,000

1,000

1,000

1,000

1,000

1,000

1,000

1,000

1,000

1,000

1,000

1,000

1,000

1,000

1,000

1,000

1,000

1,000

1,000

1,000

1,000

1,000

1,000

1,000

1,000

1,000

1,000

1,000

1,000

1,000

1,000

1,000

1,000

1,000

1,000

1,000

1,000

1,000

1,000

1,000

1,000

1,000

1,000

1,000

1,000

1,000

1,000

1,000

1,000

1,000

1,000

1,000

1,000

1,000

1,000

1,000

1,000

1,000

1,000

1,000

1,000

1,000

1,000

1,000

1,000

1,000

1,000

1,000

1,000

1,000

1,000

1,000

1,000

1,000

1,000

1,000

1,000

1,000

1,000

1,000

1,000

1,000

1,000

1,000

1,000

1,000

1,000

1,000

1,000

1,000

1,000

1,000

1,000

1,000

1,000

1,000

1,000

1,000

1,000

1,000

1,000

1,000

1,000

1,000

1,000

1,000

1,000

1,000

1,000

1,000

1,000

1,000

1,000

1,000

1,000

1,000

1,000

1,000

1,000

1,000

1,000

1,000

1,000

1,000

1,000

1,000

1,000

1,000

1,000

1,000

1,000

1,000

1,000

1,000

1,000

1,000

1,000

1,000

1,000

1,000

1,000

1,000

1,000

1,000

1,000

1,000

1,000

1,000

1,000

1,000

1,000

1,000

1,000

1,000

1,000

1,000

1,000

1,000

1,000

1,000

1,000

1,000

1,000

1,000

1,000

1,000

1,000

1,000

1,000

1,000

1,000

1,000

1,000

1,000

1,000

1,000

1,000

1,000

1,000

1,000

1,000

1,000

1,000

1,000

1,000

1,000

1,000

1,000

1,000

1,000

1,000

1,000

1,000

Figure 3: Populaiton Over Time by Age Group, 2006 to 2019

Source: The 2006 to 2016 data is from Statistics Canada Census and 2019 to 2029 data is from Manifold SuperDemographics

3.2 Age Profile

Clearwater County boasts a young population, with over 65% of the population within working age. Similar to Alberta, nearly 20% of the population in Clearwater county is below the age of 15, making 83% of the population below 65 years old.



2019 Age Profile Snapshot						
Ages	Clearwater County	Alberta				
0-14	18.2%	19.3%				
15-64	65.5%	68.6%				
65+	16.4%	12.2%				



Figure 4 illustrates Clearwater County's population by age compared to that of Alberta. The town has a smaller percentage of people ages 0-14, and a higher percentage of persons ages 45 and older.

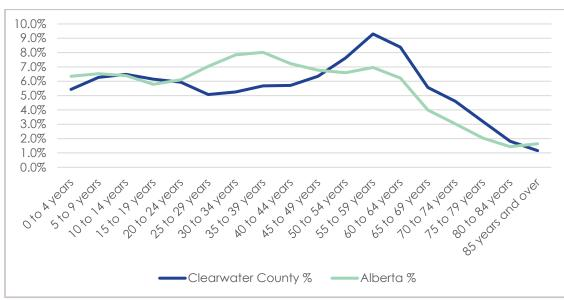


Figure 4: Age Distribution Chart, 2019

Source: McSweeney & Associates from Manifold Data Mining Inc. SuperDemographics 2019



Jerry Pratt: Economic Development Officer Office: 403.845.4444 | Fax: 403.845.7330 Email: JPratt@clearwatercounty.ca

| 11



Table 5 has 2019 population estimates by age group. It compares the percentage of the total population by age group against Alberta. Clearwater County has an older population compared to Alberta as measured by average and median age of the populations.

Table 5: Age Distribution, 2019

Characteristics	Clearwater County	Clearwater County %	Alberta
Total Population	12,225	100.0%	4,522,106
0 to 4 years	664	5.4%	6.3%
5 to 9 years	766	6.3%	6.5%
10 to 14 years	793	6.5%	6.4%
15 to 19 years	751	6.1%	5.8%
20 to 24 years	726	5.9%	6.1%
25 to 29 years	621	5.1%	7.0%
30 to 34 years	643	5.3%	7.8%
35 to 39 years	694	5.7%	8.0%
40 to 44 years	698	5.7%	7.2%
45 to 49 years	776	6.3%	6.8%
50 to 54 years	931	7.6%	6.6%
55 to 59 years	1,137	9.3%	7.0%
60 to 64 years	1,025	8.4%	6.2%
65 to 69 years	681	5.6%	4.0%
70 to 74 years	563	4.6%	3.0%
75 to 79 years	391	3.2%	2.0%
80 to 84 years	222	1.8%	1.4%
85 years and over	142	1.2%	1.6%
Median age of total population	43.25		37.47
Average age of total population	41.21		38.12

Source: McSweeney & Associates from Manifold Data Mining Inc. SuperDemographics 2019.

Web: clearwatercounty.ca/



3.3 Income, Households and Attainability

Table 6 shows the breakdown of total individual incomes in 2019¹. More than 60% of the population has an individual income higher than \$50,000, which is higher than the precentage of the population in the province (51%) with total individual income above \$50,000.



Table 6: Total Individual Income Levels, 2019

Characteristic	Clearwater County	Clearwater County	Alberta
Total population 15 years and over	10,002	100.0%	3,650,941
Without total income	408	4.1%	4.8%
With total income	9,593	95.9%	95.2%
Under \$10,000 (including loss)	1,134	11.3%	8.9%
\$10,000 to \$19,999	1,392	13.9%	11.7%
\$20,000 to \$29,999	1,265	12.6%	11.6%
\$30,000 to \$39,999	1,023	10.2%	10.0%
\$40,000 to \$49,999	864	8.6%	9.1%
\$50,000 to \$59,999	716	7.2%	8.1%
\$60,000 to \$69,999	595	5.9%	6.8%
\$70,000 to \$79,999	464	4.6%	5.6%
\$80,000 to \$89,999	380	3.8%	4.5%
\$90,000 to \$99,999	329	3.3%	3.8%
\$100,000 and over	1,431	14.3%	15.1%
\$100,000 to \$149,999	750	7.5%	6.8%
\$150,000 and over	681	6.8%	8.3%
Characteristic	Clearwater County		Alberta
Median total income \$	\$43,398		\$49,584
Average total income \$	\$67,828		\$75,171

Source: McSweeney & Associates from Manifold Data Mining Inc. SuperDemographics 2019 *(2018 incomes).

Jerry Pratt: Economic Development Officer Office: 403.845.4444 | Fax: 403.845.7330

Email: <u>JPratt@clearwatercounty.ca</u>
Web: <u>clearwatercounty.ca/</u>

¹ Please note that the 2019 Manifold data uses 2018 income data, as it is the most recent information available.



Table 7 summarizes the 2018 employment income statistics for Clearwater County and Alberta. The following key findings can be extracted from this table:

- Clearwater has a lower median employment income (by 25%) than Alberta.
- Average employment income in Clearwater is 12.6 % lower than in Alberta.
- On average, males in Clearwater County have employment incomes 114% higher than females. In comparison, Alberta males earn, on average, incomes that are 71% higher than females.

Table 7: Employment Income Levels, 2018

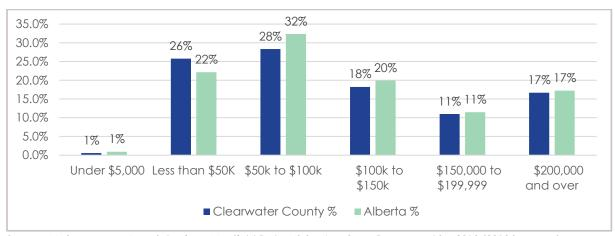
	Clearwater County				Alberta	
Employment income of population aged 15+:	Male	Female	Total	Male	Female	Total
Median	\$ 80,652	\$36,895	\$55,316	\$60,779	\$ 37,355	\$48,190
Average	\$89,713	\$44,797	\$75,068	\$86,180	\$50,383	\$69,431

Source: McSweeney & Associates from Manifold Data Mining Inc. SuperDemographics 2019 (2018 incomes).

Income levels can be further analyzed by looking at a household's capacity to spend. For example, household income serves as a measure of affordability when compared to housing prices.

Clearwater County has a total of 4,891 households. Figure 5 illustrates, using 2018 houshold income data, that the largest income level segment in Clearwater County was \$50,000-\$100,000 per household, annually.

Figure 5: Household Income Levels, 2018



Source: McSweeney & Associates from Manifold Data Mining Inc. SuperDemographics 2019 (2018 incomes).



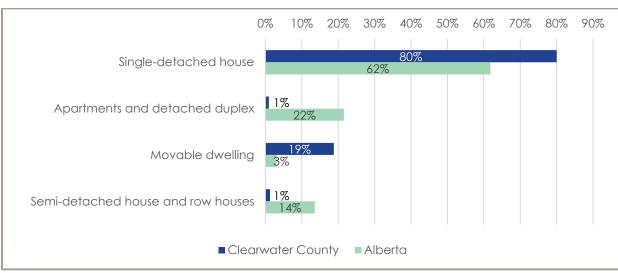
On average, the residents of Clearwater County enjoy slightly lower levels of employment and household income relative to the provincial figures. Clearwater County offers residents a lower average price for homes and a slightly lower cost of shelter but less variety in housing stock, compared to Alberta (see Figure 8).

Table 8: Households and Dwelling Attainability, 2018

Housing Characteristics	Clearwater County	Alberta
Total number of private households	4,891	1,680,258
Average value of dwelling \$	\$522,915	\$574,171
Median value of dwellings (\$)	\$508,990	\$502,293
Average number of rooms per dwelling	6.72	6.52
Average number of persons in private households	2.47	2.63
Owned	90%	72%
Rented	10%	27%
Median monthly shelter costs for rented dwellings (\$)	\$1,131	\$1,298
Average monthly shelter costs for rented dwellings (\$)	\$1,250	\$1,399
Spending 30% or more of household total income on shelter costs	15%	21%

Source: McSweeney & Associates from Manifold Data Mining Inc. SuperDemographics. 2019

Figure 6: Occupied Dwellings by Structure Type, 2019



Source: McSweeney & Associates from Manifold Data Mining Inc. SuperDemographics. 2019



Mobility Characteristics 3.4

Mobility characteristics refers to the status of a person with regards to the place of residence. Residents in Clearwater County are less likely to change place of residence within one or five years, compared to the rest of the province. Estimates indicate that migrants that move to Clearwater County tend to be relocating from within the province rather than outside of Alberta or Canada (Table 9).

Table 9: Mobility Rates, 2019

Characteristics	Clearwater	Clearwater	Alberta
Total population	12,094	100.0%	100.0%
Non-movers ²	11,211	93%	84.3%
Movers ³	883	7%	15.7%
Non-migrants ⁴	309	3%	10.2%
Migrants ⁵	574	5%	5.5%
Internal migrants	553	5%	4.4%
Intra-provincial migrants	499	4%	3.2%
Interprovincial migrants	54	0%	1.2%
External migrants	21	0%	1.2%
Mobility status – place of	residence status fiv	ve years ago	
Total population	11,551	96%	94.7%
Non-movers	8,450	70%	51.8%
Movers	3,101	26%	42.8%
Non-migrants	1,220	10%	23.1%
Migrants	1,881	16%	19.7%
Internal migrants	1,841	15%	14.5%
Intra-provincial migrants	1,553	13%	8.6%
Interprovincial migrants	288	2%	5.8%
External migrants	40	0%	5.2%

Source: McSweeney & Associates from Manifold Data Mining Inc. SuperDemographics 2019.

Jerry Pratt: Economic Development Officer Office: 403.845.4444 | Fax: 403.845.7330

Email: JPratt@clearwatercounty.ca Web: <u>clearwatercounty.ca/</u>

² Non-movers are persons who, on Census Day, were living at the same address as the one at which they resided one year

³ Movers are persons who, on Census Day, were living at a different address from the one at which they resided one year

⁴ Non-migrants are movers who, on Census Day, were living at a different address, but in the same census subdivision (CSD) as the one they lived in one year earlier.

⁵ Migrants are movers who, on Census Day, were residing in a different CSD one year earlier (internal migrants) or who were living outside Canada one year earlier (external migrants).



3.5 Language Characteristics

Table 10 indicates knowledge of Canada's official languages. Nearly 99.9% of residents in Clearwater County speak English, which is above the provincial figure. Only 0.1% of the population speaks neither official language (versus 1.5% in Alberta).



Table 10: Knowledge of Official Languages, 2019

Characteristics	Clearwater County	Clearwater County	Alberta
Total population	12,225	100.0%	100.0%
English only	11,821	96.7%	91.8%
French only	0	0.0%	0.1%
English and French	394	3.2%	6.6%
Neither English nor French	10	0.1%	1.5%

Source: McSweeney & Associates from Manifold Data Mining Inc. SuperDemographics 2019.

Moreover, Table 11 illustrates the most common languages outside of the official languages of Canada.

Table 11: Most Common Non-Official Languages Spoken, 2019

Characteristics	Clearwater County	Clearwater County %
Total population that speaks non-official languages	542	100%
Dutch	143	26%
German	143	26%
Italian	45	8%
Spanish	41	8%
Tagalog (Pilipino, Filipino)	40	7%

Source: McSweeney & Associates from Manifold Data Mining Inc. SuperDemographics 2019.

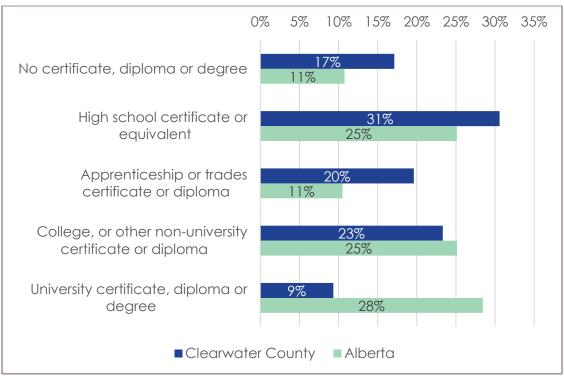


3.6 Level of Education

Figure 7 and Table 12 illustrate Educational Attainment for residents ages 25 to 64. Approximately, 31% completed only high school, while 52% reached post-secondary education. University level was reached by 9% of the population, 6% of which corresponds to attaining an education at the Bachelor level.



Figure 7: Educational Attainment, Age Group 25-64, 2019



Source: McSweeney & Associates from Manifold Data Mining Inc. SuperDemographics 2019.



Table 12: Educational Attainment, 2019

Characteristics ⁶	Clearwater County	Clearwater County	Alberta
Total population 25 to 64 years	6,525	100.0%	2,563,539
No certificate, diploma or degree	1,118	17%	10.8%
Secondary (high) school diploma or equivalency certificate	1,996	31%	25.1%
Postsecondary certificate, diploma or degree	3,411	52%	64.1%
Apprenticeship or trades certificate or diploma	1,280	20%	10.5%
Trades certificate or diploma other than Certificate of Apprenticeship or Certificate of Qualification	340	5%	3.0%
Certificate of Apprenticeship or Qualification	941	14%	7.5%
College, CEGEP or other non-university certificate or diploma	1,369	21%	21.9%
University certificate or diploma below bachelor level	153	2%	3.2%
University degree at Bachelor level or above	609	9%	28.4%
Bachelor's degree	417	6%	20.2%
University certificate or diploma above bachelor level	34	1%	1.4%

Source: McSweeney & Associates from Manifold Data Mining Inc. SuperDemographics 2019.

Jerry Pratt: Economic Development Officer Office: 403.845.4444 | Fax: 403.845.7330 Email: JPratt@clearwatercounty.ca

⁶ By highest certificate, diploma or degree obtained may not add up to 100% due to nested categories



Major Fields of Study are coded based on the Classification of Instructional Programs (CIP) 2016, for the population aged 15 years and over in private households. It is collected for the highest certificate, diploma or degree above the high school or secondary school level.

Figure 8 illustrates the major fields of study of residents ages 15 years and older. 'Architecture, engineering and related technologies' is the most prominent field of study, with higher uptake in this field compared to the province.

Personal, protective and transportation services Health and related fields Agriculture, natural resources and conservation Architecture, engineering, and related technologies Mathematics, computer and information sciences Physical and life sciences and technologies Business, management and public administration Social and behavioural sciences and law **Humanities** Visual and performing arts, and communications technologies Education 4% 6% 8% 10% 12% 14% 16% 18% 20% ■ Alberta % ■ Clearwater County %

Figure 8: Major Field of Study, Population Aged 15 Years or Older, 2019

Source: McSweeney & Associates from Manifold Data Mining Inc. SuperDemographics 2019.



The following table breaks down these major fields of study into more specific programs. Major Field of Study is collected for the highest certificate, diploma or degree above the high school or secondary school level.

Table 13: Major Field of Study, Population Aged 15 Years or Older, 2019

Description	Total	Male	Female
Total - population aged 15 years and over in private households.	10,002	5,135	4,866
No postsecondary certificate, diploma or degree	5,352	2,773	2,579
47. Mechanic and repair technologies/technicians	655	629	26
51. Health professions and related programs	648	92	556
52. Business, management, marketing and related support services	541	47	494
46. Construction trades	365	348	17
48. Precision production	357	336	21
15. Engineering technologies and engineering-related fields	271	234	38
12. Personal and culinary services	212	63	149
01. Agriculture, agriculture operations and related sciences	185	114	71
19. Family and consumer sciences/human sciences	119	9	110
03. Natural resources and conservation	94	65	29
50. Visual and performing arts	89	18	70
45. Social sciences	82	14	68
14. Engineering	75	63	11
39. Theology and religious vocations	71	45	25
43. Security and protective services	69	35	34
31. Parks, recreation, leisure and fitness studies	55	16	39
49. Transportation and materials moving	52	36	16
22. Legal professions and studies	50	11	39
11. Computer and information sciences and support services	48	33	15
44. Public administration and social service professions	46	0	46
24. Liberal arts and sciences, general studies and humanities	37	16	21
42. Psychology	32	5	27
26. Biological and biomedical sciences	23	5	19
40. Physical sciences	20	6	14
09. Communication, journalism and related programs	13	2	12
30C Other interdisciplinary physical and life sciences	12	6	6
38. Philosophy and religious studies	11	1	11
41. Science technologies/technicians	11	5	6
23. English language and literature/letters	8	2	6
30.01 Biological and physical sciences	7	4	3
10. Communications technologies/technicians and support services	5	2	3
54. History	5	1	4
16. Aboriginal and foreign languages, literatures and linguistics	4	1	3
27. Mathematics and statistics	3	1	2

Source: McSweeney & Associates from Manifold Data Mining Inc. SuperDemographics 2019. Note that since these are estimates, the male and female tally does not always add up to the Total



LABOUR FORCE

Key Indicators

Clearwater County is home to a labour force of 6,924 persons strong. As shown in Table 14, the participation and employment rates are below that of Alberta. The unemployment rate is slightly higher than that of the province.



Table 14: Labour Force Characteristics, 2019

Characteristic	Clearwater County	Alberta
Total population 15 years and over	10,002	3,650,941
In the labour force	6,924	2,621,208
Employed	6,316	2,435,085
Unemployed:	607	186,123
Not in the labour force	3,078	1,029,732
Participation rate	69.2	71.8
Employment rate	63.2	66.7
Unemployment rate	8.8	7.1

Source: McSweeney & Associates from Manifold Data Mining Inc. SuperDemographics 2019.

Using a gender and age filter to view the labour force (Table 15) shows that males, particularly young males (ages 15 to 24), are driving unemployment. This breakdown also shows that females, particularly young females are the most underutilized labour groups (lowest participation rate).

Table 15: Labour Force Characteristics by Age and Gender, 2019

Population 15 to 24 years old:							
	Clearw	ater Cou	ınty		Alberta		
	Total	Male	Female	Total	Male	Female	
Participation rate (%)	65.2	70.3	59.5	65.6	65.7	65.5	
Employment rate (%)	54.0	54.5	53.4	57.5	56.5	58.6	
Unemployment rate (%)	17.2	22.4	10.3	12.3	14.0	10.5	
	Population 2	5 years c	ınd over:				
	Clearw	ater Cou	ınty		Albert	а	
	Total	Male	Female	Total	Male	Female	
Participation rate (%)	69.9	76.0	63.6	72.9	78.8	67.1	
Employment rate (%)	64.7	70.0	59.2	68.3	73.9	62.8	
Unemployment rate (%)	7.4	7.8	6.9	6.3	6.2	6.4	

Source: McSweeney & Associates from Manifold Data Mining Inc. SuperDemographics 2019.

Jerry Pratt: Economic Development Officer Office: 403.845.4444 | Fax: 403.845.7330 Email: JPratt@clearwatercounty.ca



4.2 Labour Force by Occupation

Occupations refer to the kind of work performed by persons aged 15 years and over as determined by their kind of work and the description of the main activities in their job. The occupation data are produced according to the National Occupation Classification⁷ system. Figure 9 and Table 16 illustrate Clearwater County's labour force makeup by occupation at the 1 and 2-digit NOCS levels, respectively:

5% 15% 20% 25% 10% 7 Trades, transport and equipment operators and related occupations 16% 0 Management occupations 1 Business, finance and administration 14% occupations 6 Sales and service occupations 8 Natural resources, agriculture and related production occupations 4 Occupations in education, law and social, community and government services 9 Occupations in manufacturing and utilities 2 Natural and applied sciences and related occupations 3 Health occupations 5 Occupations in art, culture, recreation and sport ■ Clearwater County % ■ Alberta %

Figure 9: Labour Force by Occupation by 1-digit NOCS Code, 2019

Source: McSweeney & Associates from Manifold Data Mining Inc. SuperDemographics 2019.

¹⁰Occupation data are produced according to the NOC 2016: http://noc.esdc.gc.ca/English/noc/welcome.aspx?ver=16



Table 16: Labour Force by Occupation, by 2-digit NOCS code, 2019

2-Digit National Occupational Classification (NOC) 2016	Clearwater Count	Clearwater County %	Alberta %
Total - occupation - National Occupational Classification (NOC) 2016	6924	100%	100%
Occupation - not applicable	92	1%	2%
All occupations	6831	99%	98%
07-09 Middle mngmt. in trades, transportation, production and utilities	762	11%	4%
75 Transport and heavy equipment operation and related maintenance	577	8%	5%
72 Industrial, electrical and construction trades	448	6%	7%
73 Maintenance and equipment operation trades	413	6%	3%
12 Administrative and financial supervisors and administrative	336	5%	5%
82 Supervisors and technical in natural resources, agriculture and related production	297	4%	1%
14 Office support occupations	286	4%	4%
67 Service support and other service occupations, n.e.c.	250	4%	5%
92 Processing, manufacturing & utilities supervisors & central control	235	3%	1%
44 Care providers and educational, legal and public protection support	232	3%	2%
22 Technical occupations related to natural and applied sciences	209	3%	3%
84 Workers in natural resources, agriculture and related production	205	3%	1%
64 Sales representatives and salespersons - Wholesale and retail trade	168	2%	4%
66 Sales support occupations	167	2%	3%
65 Service representatives and other customer and personal services	166	2%	4%
13 Finance, insurance and related business administrative occupations	154	2%	1%
06 Middle mgt. in retail and wholesale trade and customer services	149	2%	4%
01-05 Specialized middle management occupations	143	2%	3%
86 Harvesting, landscaping and natural resources labourers	132	2%	1%
40 Professional occupations in education services	127	2%	3%
15 Distribution, tracking and scheduling co-ordination occupations	119	2%	2%
52 Technical occupations in art, culture, recreation and sport	116	2%	2%
76 Trades helpers, construction labourers and related occupations	103	1%	2%
62 Retail sales supervisors and specialized sales occupations	100	1%	2%
32 Technical occupations in health	93	1%	2%
74 Other installers, repairers and servicers and material handlers	92	1%	1%
21 Professional occupations in natural and applied sciences	90	1%	4%
30 Professional occupations in nursing	84	1%	2%
11 Professional occupations in business and finance	76	1%	3%
63 Service supervisors and specialized service occupations	76	1%	3%
41 Professional occupations in law and social, community and government services	69	1%	2%

Jerry Pratt: Economic Development Officer Office: 403.845.4444 | Fax: 403.845.7330 Email: JPratt@clearwatercounty.ca



2-Digit National Occupational Classification (NOC) 2016	Clearwater Count	Clearwater County %	Alberta %
94 Processing and manufacturing machine operators and related production workers	61	1%	1%
51 Professional occupations in art and culture	60	1%	1%
96 Labourers in processing, manufacturing and utilities	58	1%	1%
34 Assisting occupations in support of health services	50	1%	2%
42 Paraprofessional occupations in legal, social, community and education services	32	0%	2%
31 Professional occupations in health (except nursing)	29	0%	1%
00 Senior management occupations	27	0%	1%
43 Occupations in front-line public protection services	21	0%	1%
95 Assemblers in manufacturing	19	0%	0%

Source: McSweeney & Associates from Manifold Data Mining Inc. SuperDemographics 2019.





4.3 **Labour Force by Industry**

The total labour force population, aged 15 years and over, can be classified by Industry based on the North American Industry Classification System (NAICS) 8



As shown in Table 17, the largest percentage of the labour force is employed in mining, quarrying, and oil and gas extraction (14%), and Construction (13%) industries, which accounts for a larger percentage of the population compared to the same industries in Alberta.

Table 17: Labour Force by Industry, 2019

Characteristic	Clearwater County	Clearwater County	Alberta
Total labour force 15 years and over	6,924	100%	100.%
Industry - not applicable	92	1%	2%
All industries	6,831	99%	98%
21 Mining, quarrying, and oil and gas extraction	994	14%	6%
11 Agriculture, forestry, fishing and hunting	915	13%	3%
23 Construction	821	12%	10%
44-45 Retail trade	535	8%	11%
62 Health care and social assistance	450	6%	10%
81 Other services (except public administration)	421	6%	5%
61 Educational services	374	5%	6%
54 Professional, scientific and technical services	322	5%	7%
48-49 Transportation and warehousing	304	4%	5%
72 Accommodation and food services	292	4%	7%
31-33 Manufacturing	257	4%	5%
91 Public administration	248	4%	5%
56 Administrative and support, waste management	210	3%	4%
52 Finance and insurance	176	3%	3%
41 Wholesale trade	167	2%	4%
71 Arts, entertainment and recreation	99	1%	2%
22 Utilities	95	1%	1%
53 Real estate and rental and leasing	87	1%	2%
51 Information and cultural industries	46	1%	2%
55 Management of companies and enterprises	18	0%	0%

Source: McSweeney & Associates from Manifold Data Mining Inc. SuperDemographics 2019.

⁸ North American Industry Classification System 2012: http://www23.statcan.gc.ca/imdb/p3VD.pl?Function=getVD&TVD=118464



4.4 General Wages by Occupation

Below is a list of the highest-paying occupations in Clearwater County for 2019.



Table 18: General Wages by Occupation9

Description	2018 Avg. Hourly Wages	2018 Median Hourly Wages	2018 Median Wages
Central control and process operators, petroleum, gas and chemical processing	\$44.13	\$43.53	\$90,535.82
Registered nurses and registered psychiatric nurses	\$40.30	\$42.07	\$87,504.91
Contractors and supervisors, oil and gas drilling and services	\$41.77	\$40.22	\$83,659.88
Steamfitters, pipefitters and sprinkler system installers	\$39.33	\$39.75	\$82,678.02
Contractors and supervisors, heavy equipment operator crews	\$40.58	\$38.61	\$80,309.59
Construction millwrights and industrial mechanics	\$39.21	\$38.21	\$79,477.32
Inspectors in public and environmental health and occupational health and safety	\$40.59	\$37.96	\$78,966.27
Heavy-duty equipment mechanics	\$37.57	\$37.29	\$77,556.88
Retail and wholesale trade managers	\$37.94	\$35.94	\$74,759.41
Elementary school and kindergarten teachers	\$34.90	\$35.64	\$74,120.85
Secondary and elementary school teachers and educational counsellors, n.e.c.	\$34.85	\$35.38	\$73,599.38
Oil and gas well drillers, servicers, testers and related workers	\$37.42	\$34.57	\$71,906.81
Paramedical occupations	\$34.00	\$32.90	\$68,437.88
Heavy equipment operators (except crane)	\$31.26	\$31.27	\$65,031.28
Welders and related machine operators	\$32.41	\$31.07	\$64,623.98
Oil and gas well drilling and related workers and services operators	\$32.30	\$30.58	\$63,613.05
Transport truck drivers	\$30.94	\$29.26	\$60,870.44
Carpenters	\$29.81	\$28.40	\$59,081.23
Administrative officers	\$29.35	\$27.11	\$56,381.25
Oil and gas drilling, servicing and related labourers	\$28.01	\$26.39	\$54,886.09
General office support workers	\$26.71	\$25.89	\$53,844.51
Accounting technicians and bookkeepers	\$27.35	\$25.33	\$52,679.39
Social and community service workers	\$26.39	\$24.16	\$50,261.12
Material handlers	\$27.04	\$23.49	\$48,865.26
Accounting and related clerks	\$24.06	\$23.33	\$48,531.96
Administrative assistants	\$23.83	\$23.18	\$48,208.91

⁹ For more wage rates please visit:

www.jobbank.gc.ca/LMI_report_area.do?&area=29315&reportOption=wage



Description	2018 Avg. Hourly Wages	2018 Median Hourly Wages	2018 Median Wages
Elementary and secondary school teacher assistants	\$25.50	\$23.10	\$48,049.17
Professional occupations in religion	\$23.84	\$22.78	\$47,379.09
Nurse aides, orderlies and patient service associates	\$23.90	\$22.69	\$47,203.35
Retail sales supervisors	\$23.66	\$22.00	\$45,763.65
Construction trades helpers and labourers	\$23.49	\$21.30	\$44,313.50
Agricultural service contractors, farm supervisors and specialized livestock workers	\$25.32	\$21.16	\$44,021.25
General farm workers	\$22.22	\$20.03	\$41,658.32
Receptionists	\$20.61	\$19.44	\$40,445.56
Landscaping and grounds maintenance labourers	\$22.14	\$19.22	\$39,976.72
Janitors, caretakers and building superintendents	\$20.33	\$19.14	\$39,808.67
Early childhood educators and assistants	\$21.18	\$18.50	\$38,477.53
Cooks	\$18.83	\$17.23	\$35,845.47
Light duty cleaners	\$16.24	\$15.48	\$32,194.06
Retail salespersons	\$17.40	\$15.24	\$31,694.20
Food counter attendants, kitchen helpers and related support occupations	\$15.29	\$13.83	\$28,770.11
Cashiers	\$15.00	\$13.59	\$28,274.33

Source: EMSI 2019.Q1





4.5 Place of Work

Tables 19 and 20 provide information on persons reporting a "usual place of work other than in their home or outside of Canada", and reveals the following regarding labour force commuting:



- More than half (87%) of the Clearwater County labour force works outside of the community. Most residents that work outside the community commute to the Rocky Mountain House.
- About half (49%) of the persons working in Clearwater County are not residents in Clearwater County.
- Most of the non-residents working in Clearwater County are from Caroline,
 Sundre, and Rocky Mountain House

Table 19: Where Clearwater County Resident Labour Force Works, 2016

Place of Work	Total	Male	Female
Rocky Mountain House, T	2,065	900	1,165
Clearwater County, MD	400	175	230
Red Deer, CY	175	75	100
Eckville, T	165	65	95
Sundre, T	70	30	40
Calgary, CY	55	30	30
Red Deer County, MD	45	30	20
Sylvan Lake, T	40	25	15
Rimbey, T	35	10	30
Big Horn 144A, IRI	30	20	10
Innisfail, T	25	10	15
Lacombe, CY	25	15	10
Wood Buffalo, SM	20	20	0
Total workforce residing in Clearwater County	3,150	1,405	1,760
Total resident labour force with a usual place of work outside the county	2,750	1,230	1,530
Percent of residents declaring a place of work outside of the county	87%	88%	87%

Source: Statistics Canada, 2016 Census of Population, Statistics Canada Catalogue no. 98-400-X2016325.



Table 20: Place of Residence for Persons Working in Clearwater County, 2016

Place of Residence / Place of Work	Total	Male	Female
Clearwater County, MD	400	175	230
Caroline, VL	70	35	40
Sundre, T	50	25	25
Rocky Mountain House, T	50	25	25
Sylvan Lake, T	45	30	15
Eckville, T	40	20	15
Red Deer, CY	30	15	15
Lacombe County, MD	30	10	15
Mountain View County, MD	25	10	20
Red Deer County, MD	20	0	10
Innisfail, T	20	20	10
Total workforce working in the county	780	365	420
Total non-resident workforce commuting to work to the county	380	190	190
Percent of workers (non-residents) commuting to work in the county	49%	52%	45%

Source: Statistics Canada, 2016 Census of Population, Statistics Canada Catalogue no. 98-400-X2016325.



Jerry Pratt: Economic Development Officer Office: 403.845.4444 | Fax: 403.845.7330 Email: JPratt@clearwatercounty.ca



5. TRANSPORTATION AND SHIPPING

5.1 Highways

Clearwater County is located 82 kilometres west of Red Deer, along
Highway 11, which connects to Highway 2 – the main north-south
highway in Alberta, which provides access to both the southern border, as well
as western Alberta, the Canamex Trade Corridor and British Columbia and its
tidewater, linking Canada to East Asia markets. Clearwater County is near 2
international airports – Edmonton International Airport, and Calgary International
Airport, both approximately 2 hours away.

Average Annual Daily Traffic (AADT) Counts 2018:

Highway 11: From Cline River to Nordegg

Distance (km): 46 km

Weighted Annual Average Daily Traffic (AADT): 760

Highway 11: Nordegg Distance (km): 3.5 km

Weighted Annual Average Daily Traffic (AADT): 900

Highway 11: From Nordegg to Lockout Road, Alexa

Distance (km): 27 km

Weighted Annual Average Daily Traffic (AADT): 990

Highway 11: From Lockout Road, Alexa to HWY 11A

Distance (km): 51 km

Weighted Annual Average Daily Traffic (AADT):

1,550

Highway 11: From HWY 22 to HWY 761

Distance (km): 17.5 km

Weighted Annual Average Daily Traffic (AADT):

4,680

Highway 11A: From HWY 756 to HWY 22

Distance (km): 5.5 km

Weighted Annual Average Daily Traffic (AADT):

3,600

Highway 22: From HWY 13 to HWY 53

Distance (km): 27 km

Weighted Annual Average Daily Traffic (AADT):

1,810

Highway 22: From HWY 11 to HWY 598

Distance (km): 3.5 km

Weighted Annual Average Daily Traffic (AADT):

7,200

Highway 22: HWY 11 to HWY 591

Distance (km): 25 km

Weighted Annual Average Daily Traffic (AADT):

2,370

Source: http://www.transportation.alberta.ca/mapping/



The Town includes, within its borders, Highway 11. Highway 2 is the main north-south highway in Alberta, connecting the county to various urban centres, and border crossings as specified below:

Table 21: Distance to Major Urban Centres

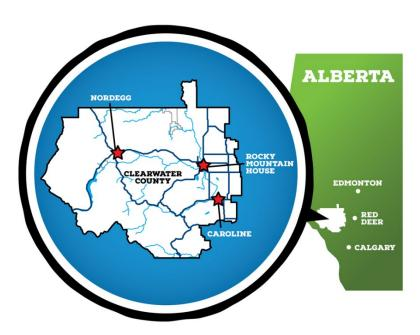
Distance to Major Urban Centres				
Location	Distance (km)	Distance (miles)		
Red Deer	82	51		
Calgary	213	132		
Edmonton	215	134		
Lethbridge	423	263		
Medicine Hat	488	303		
Fort McMurray	655	407		

Source: McSweeney & Associates from Google Maps

Table 22: Distance to Major US Border Crossings

Distance to Major US Border Crossings				
Border Crossing	Distance (km)	Distance (miles)		
Carway (Hwy 2)	464	288		
Del Bonita (Hwy 2)	492	306		
Sweetgrass (Hwy 4)	525	326		
Aden (Hwy 1)	604	375		

Source: McSweeney & Associates from Google Maps



Jerry Pratt: Economic Development Officer Office: 403.845.4444 | Fax: 403.845.7330 Email: JPratt@clearwatercounty.ca

Email: <u>JPratt@clearwatercount</u>
Web: <u>clearwatercounty.ca/</u>



5.2 Rail Services

The nearest commercial rail services are Edmonton and Calgary, which are serviced by both CN Rail and Canadian Pacific. Red Arrow operates a bus line connecting Red Deer to passenger trains in Edmonton.



VIA Rail and Red Arrow Bus

The closest VIA Rail station is in the City of Edmonton. There is a Red Arrow Bus that connects Red Deer to Edmonton VIA Rail services - https://www.viarail.ca/en

CN Rail

CN Rail runs east and west in the eastern part of Clearwater County. Near Red Deer it connects with main lines going north and south or further east. While there is no official station, there are companies along the line in the county that have drop-off and loading docks. CN provides shippers with more options and greater reach in the rapidly expanding market for north-south trade.

Closest CN Intermodal Station (with speed gate)

Edmonton, AB 12311 – 184th Street NW, T5V 1T3

Phone: 1-866-896-6601

Port Code: 702

Mon-Sun: 24 hours daily

Canadian Pacific

CP has numerous routing options across Canada and through the U.S. as well as excellent North American reach through gateways with all Class I railways. CP has extensive Canadian and U.S. short line partners and serves to lead Atlantic and Pacific port facilities.

Canadian Head Office:

Canadian Pacific 7550 Ogden Dale Road S.E. Calgary, AB T2C 4X9 Canada

1-888-333-6370

Closest Transload Facility:

Edmonton TFR 6040 - 99 Street Edmonton, AB Phone: 403-319-6476

Closest Intermodal Facility:

Edmonton Intermodal Terminal 10155 – 39 Ave NW Edmonton, AB Phone: 1-888-333-8111

Jerry Pratt: Economic Development Officer
Office: 403.845.4444 | Fax: 403.845.7330
Email: JPratt@clearwatercounty.ca

Email: JPratt@clearwatercounty.ca Web: clearwatercounty.ca/



5.3 Airports

Clearwater County has access to two international airports within 1.5 hours' drive time: Edmonton International Airport and Calgary International Airport. The regional airports that serve Clearwater County are listed below.



Table 23: Regional Airports

Name	Location
Edmonton International Airport	1000 Airport Rd, Edmonton International Airport, AB T9E 0V3 Code: YEG Elevation: 723 m Phone: (780) 890-8900
Calgary International Airport	Address: 2000 Airport Rd NE, Calgary, AB T2E 6W5 Code: YYC Elevation: 1,084 m Phone: (403) 735-1200
Clearwater Airport	Address: Caroline, AB T0M 0M0
Red Deer Airport	Address: 3801 Airport Dr, Springbrook, AB T4S 2E8 Code: YQF Elevation: 905 m Phone: (403) 886-4388
Lacombe Airport	Address: 3910 63 Ave, Lacombe, AB T4L 0E5 Elevation: 848 m Phone: (403) 896-7175
Ponoka Industrial (Labrie Field) Airport	Address: Ponoka County, AB TOC 0Y0 Elevation: 814 m Phone: (403) 704-4114
Rimbey Airport	Address: Rimbey, AB TOC 2J0 Elevation: 903 m Phone: (403) 886-4547
Innisfail Airport	Address: Markerville, AB T0M 1M0 Elevation: 920 m
Rocky Mountain House Airport	Address: Clearwater County, AB T0M 0C0 Code: YRM Elevation: 989 m Phone: (403) 845-4742

Source: McSweeney & Associates from Google Maps



6. TAXES AND UTILITIES

This section describes the taxes (local, provincial and federal), cost of water and sewer connections, waste management sites, and natural gas and electricity rates.

6.1 Local Property Tax Rates

Table 24: Local Property Tax Rates, 2019

2018 Rate – Combined (Town, County and Education)				
	Residential	Non- residential	Farmland	Machinery and Equipment
Municipal	0.0026644	0.0079942	0.0043850	0.0079942
Seniors Foundation	0.0000818	0.0000818	0.0000818	0.0000818
DI Property	0.0000342	0.0000342	0.0000342	0.0000342
School ASFF Opted-Out School Boards School Uncollectable Taxes	0.0025548 0.0025548 0.0000409	0.0034574 0.0034574 0.0000409	0.0025548 0.0025548 0.0000409	

Source: Clearwater County

6.2 Federal and Provincial Income Tax Rates

Table 25: Corporate Taxes - General Corporation (2019 - 2020)

Combined Federal and Provincial – Non-Canadian Controlled	2019	2020
General/Manufacturing and Processing/Investment	25.0%	25.0%
General; Active Business Income	26.5%	26.5%

Source: McSweeney & Associates from https://home.kpmg/content/dam/kpmg/ca/pdf/2019/04/substantively-enacted-income-tax-rates-for-gen-corp-for-2019-and-beyond.pdf



Table 26: Corporate Taxes - Canadian Controlled (2019 - 2020)

Combined Federal and Provincial - Canadian Controlled	2019	2020
Small Business Income (less than \$500,000)	11.0%	11.0%
General; Active Business Income	27.0%	27.0%
Manufacturing and Processing/Investment	25.0%	25.0%

Source: McSweeney & Associates from

https://home.kpmg/content/dam/kpmg/ca/pdf/2019/04/substantively-enacted-income-tax-rates-for-ccpc-for-2019-and-beyond.pdf

Table 27: Sales Tax, Alberta

Sales Tax	2019
Federal GST (sales tax)	5%
Provincial GST (sales tax)	0%

Source: https://www.taxtips.ca/salestaxes/sales-tax-rates-2019.htm

Table 28: Personal Income Tax, 2017-2018

Tax Rate	Tax Bracket (2017)	Tax Bracket (2018)
10%	Up to \$126,625	Up to \$128,145
12%	\$126,625.01 to \$151,950	\$128,145.01 to\$153,773
13%	\$151,950.01 to \$202,600	\$153,773.01 to \$205,031
14%	\$202,600.01 to \$303,900	\$205,031.01 to \$307,547
15%	\$303,900.01 and up	\$307,547.01 and up

Source Government of Alberta: https://www.alberta.ca/personal-income-tax.aspx



6.3 Water/Wastewater and Waste Management

- Clearwater County owns and maintains three communal sewer systems within the Hamlets of Leslieville, Condor, and Nordegg townsite.
- Municipal sewer service is not available in most rural areas.
- Similarly, municipal water service is not available in most areas of the County so you will have to locate an alternative supply, most commonly a water well.
- Clearwater County does not provide household waste removal. You will need to haul your household waste and recyclables to the landfill or one of several transfer sites within Clearwater County.

Source: http://www.clearwatercounty.ca/Home/DownloadDocument?docId=03cc0447-6bc8-4456-9691-9e301761c7d6

The Town is serviced by the City of Red Deer Waste Management Facility for landfill services. The following table provides hours of operation and tipping fees for the landfill.



Table 29: Landfill and Tipping Fees

Waste Management 2019			
	Landfill		
Site, Address and Contact	Rocky Regional Landfill 5313 44 Street Rocky Mountain House, AB T4T 1A3 Phone: 403-845-4121 Fax: 403-845-6350		
	Landfill Scale Office 403-845-4580		
	Summer Hours: April 15 - September 15 Monday – Friday: 8 am - 5 pm Saturday and Sunday: Closed		
Operation Hours	Winter Hours : September 16 - April 14 Monday – Friday: 8 am - 5 pm Saturday and Sunday: Closed		
	ALL FACILITIES ARE CLOSED STATUTORY HOLIDAYS with the exception of Nordegg		

Sources: http://www.myrockywaste.com/landfill

Jerry Pratt: Economic Development Officer
Office: 403.845.4444 | Fax: 403.845.7330
Email: JPratt@clearwatercounty.ca
Web: clearwatercounty.ca/

| 37





Transfer Stations			
Site Name	Location	Operation Hours	
Caroline Transfer Station	SW-18-36-6 W5M *Near* Range Road 65A (386 meters SE), Clearwater County, AB	Sunday 10 am - 2 pm Tuesday 2:30 pm - 5 pm (6 pm in summer) Wednesday 2:30 pm - 5 pm (6 pm in summer) Saturday 2:30 pm - 5 pm (6 pm in summer)	
Crammond Transfer Station	SW-16-35-5 W5M	Sunday 2:30 pm - 5 pm (6 pm in summer) Tuesday 10 am - 2 pm Wednesday 10 am - 2 pm Saturday 10 am - 2 pm	
Leslieville Transfer Station	SE-2-39-5 W5M	Tuesday 10 am -5 pm (6 pm in summer) Wednesday 10 am - 5 pm (6 pm in summer) Saturday 10 am - 2 pm	
Crossroads Transfer Station	SE-26-40-5 W5M *Near* 761 Highway (226 meters NE) Clearwater County, AB	Thursdays - 10 am-5 pm (6 pm in summer) Saturday - 230-5 pm (6 pm in summer)	
Cow Lake Transfer Station	SW-26-38-8 W5M 384034 752 Highway Clearwater County, AB	Sunday 230-5 pm (6 pm in summer) Wednesday 10-2 pm	
Everdell Transfer Station	SE-3-38-7 W5M 71675 Township Road 380 Clearwater County, AB	Sunday - 10-2 pm Wednesday - 230-5 pm (6 pm in summer)	
Nordegg Transfer Station	*Near* 734 Highway (0.5 km NE) Clearwater County, AB SW 32-40-15 W5M	Sunday 12 am - 5 pm (6pm in summer) Monday 10am - 2 pm Wednesday 2:30pm - 5 pm (6pm in summer)	
Faraway Transfer Station	NE 10 43-6 W5M *Near* 53 Highway (405 meters S) Clearwater County, AB	Tuesday 10 am - 2 pm Saturday 2:30 pm - 5 pm (6 pm in summer)	
Rocky Transfer Station	5313 44th Avenue Rocky Mountain House, AB T4T-1A3	Open Monday thru Saturday 8 am - 6 pm year around	

Sources: http://www.myrockywaste.com/transfer-stations



6.4 Electricity

In Clearwater County, ATCO Electric is the provider of the electrical infrastructure, but there are numerous retailers that residents and businesses may purchase their services from. Click here for a complete list of retailer and price comparisons: https://ucahelps.alberta.ca/



Service Provider #1 ATCO Electric

Head Office Address: 5302 Forand Street SW

Calgary, Alberta, Canada T3E 8B4

Phone: 403-292-7500

Table 30: Commercial Rates

Small General Service	Transmission Component	Distribution Component	Total Distribution Tariff
For the first 6.575 kWh /kW of Capacity/day	0.5626¢/kWh	1.323¢/kWh	1.8856¢/kWh
All additional kWh	All additional kWh 0.5626¢/kWh	_	0.5626¢/kWh
For the first 2 kW of Capacity	\$0.2407¢/kW-day	\$0.53738¢/kW-day	\$0.77808/kW-day
All additional kW of Capacity	\$0.2407¢/kW-day	\$0.27355¢/kW-day	\$0.51425/kW-day
Oil and Gas Service	Transmission Component	Distribution Component	Total Distribution Tariff
Oil and Gas Service Service Charge for the first 3 kW of Capacity y			
Service Charge for the first	Component	Component	Tariff
Service Charge for the first 3 kW of Capacity y For the next 12 kW of	Component \$0.2972¢/kW-day	Component \$0.85004¢/kW-day	Tariff \$1.14724/kW-day

Source: Fortis Alberta: https://www.fortisalberta.com/docs/default-source/default-document-library/2019-april-rates-options-riders.pdf?sfvrsn=ab359f1b_4#page=11&zoom=100.0.158

Jerry Pratt: Economic Development Officer Office: 403.845.4444 | Fax: 403.845.7330 Email: <u>JPratt@clearwatercounty.ca</u> Web: <u>clearwatercounty.ca/</u>

| 39



Table 31: General and Large Service Rates, 2019

General Service	Transmission Component	Distribution Component	Total Distribution Tariff
Charge for the first 50 kW of Capacity	\$0.12305¢/kW- day	\$0.24768¢/kW- day	\$0.37073/kW-day
For the next 450 kW of Capacity	\$0.12305¢/kW- day	\$0.11115¢/kW- day	\$0.23420/kW-day
For all kW of Capacity greater than 500 kW	\$0.12305¢/kW- day	\$0.08493¢/kW- day	\$0.20798/kW-day
For all kWh delivered	0.5759¢/kWh	_	0.5759¢/kWh
Large Service	Transmission Component	Distribution Component	Total Distribution Tariff
Service Charge	_	\$20.35¢/day	\$20.35/day
For all kW of Capacity	\$0.10636¢/kW- day	\$0.02045¢/kW- day	\$0.12681/kW-day
For each Contract kilometer	_	\$17.79¢/km-day	\$17.7900/km-day
For all kWh delivered	0.5588¢/kWh	_	0.5588¢/kWh
For all kW of Peak Metered Demand	\$0.23467¢/kW- day	_	\$0.23467/kW-day

Source: Fortis Alberta: https://www.fortisalberta.com/docs/default-source/default-document-library/2019-april-rates-options-riders.pdf?sfvrsn=ab359f1b_4#page=11&zoom=100,0,158



Service Provider 2: ATCO Electric

Head Office Address: 5302 Forand Street SW

Calgary, Alberta, Canada T3E 8B4

Phone: 403-292-7500

General Residential Service - Effective January 1, 2019		
Distribution Charges	Rate	
Transmission Volumetric Rate	3.90 ¢/kWh	
Distribution Volumetric Rate	7.44 ¢/kWh	
Daily Distribution Rate	104.95 ¢/day	
Daily Service Rate	30.26 ¢/day	

Price Adjustments - the following price adjustments (riders) may apply:

- Municipal Assessment (Rider A)
- Balancing Pool Adjustment (Rider B)
- Temporary Adjustment (Rider G)
- Interim Adjustment (Rider J)
- SAS Adjustment (Rider S)

Standard Small General Service<500 kW - Effective January 1, 2019		
Distribution Charges	Rate	
Transmission Volumetric Rate - first 200 kWh per billing cycle	1.15 ¢/kWh	
Transmission Volumetric Rate – in excess of 200 kWh per billing cycle	1.15 ¢/kWh	
Distribution Volumetric Rate	4.46¢/kWh	
Daily Distribution Rate	9.41 ¢/day	
Daily Service Rate	43.24 ¢/day	
Daily Demand Rate	23.68 ¢/kW/day	
Daily Transmission Rate	18.82 ¢/kW/day	

Power Factor Correction - where a Customer's power factor is found to be less than 90%, the Company may require the Customer to install corrective equipment.

Price Adjustments - the following price adjustments (riders) may apply:

- Municipal Assessment (Rider A)
- Balancing Pool Adjustment (Rider B)
- Temporary Adjustment (Rider G)
- Interim Adjustment (Rider J)
- SAS Adjustment (Rider S)

Source: https://www.atco.com/en-ca/for-home/electricity/rates-billing/regulatory.html



Service Provider #3: Blue Mountian Power Co-op

4920 - 43 Street, PO Box 1538 Rocky Mountain House, Alberta T4T 1B2 Canada

Rate for August 2019

Blue Mountain Power's Calculated Normal Monthly Rate

10.05 cents

6.5 Natural Gas

ROCKY GAS CO-OP Ltd.

4922 43 St Box 697 Rocky Mountain House, Alberta



Table 32: Natural Gas Distribution - Service Rates

	Rates
Co-op Distribution Cost	\$1.60 Per Gigajoule
Co-op Operating Charge	\$29.00 Per Month *
Urban Service Installation **	\$ 5,251.00
Rural Service Installation **	\$ 6,616.00
New Service (Infill) Construction Financing	6%

^{*} The Operating Charge is to defer some operating costs and does not include calls for service or repair. These items are billed separately.

Source: https://www.rockygas.ca/rates.htm

^{**} Urban and Rural Service Installation Price include installation, GST, and \$1.00 Co-op Membership fee.



7. DEVELOPMENT RELATED FEES

7.1 Building and Development Planning Fees

Table 33: Building and Development Planning Fees

Development Permits	Fee (last updated 2017)
Standard Permitted	\$150.00
Standard Discretionary	\$250.00
Resort/Campground	\$500.00
Recreation/Golf Course	\$500.00
Natural Resource/Aggregate Extraction	\$1,000.00

Source: http://www.clearwatercounty.ca/Home/DownloadDocument?docld=f795251a-a898-4b08-ba47-2e96d7310045

Subdivision	Fee (last updated 2017)
Boundary Adjustment	\$500.00
First Parcel Out	\$600.00
Fragmented Parcel	\$500.00 + Lot Fees
Multi-Lot Subdivision	\$500.00 + Lot Fees
Lot Fees – Per Parcel	\$150.00
Subdivision Endorsement Fees	
Single Residential Parcel & Boundary	\$150.00
Adjustment	\$150.00 (+\$100.00 per additional
Fragmented Parcel	lot)
Single Industrial/Commercial	\$200.00
Multi-Lot Residential	\$100.00 per lot
Multi-Lot Industrial/Commercial	\$150.00 per lot
Subdivision Offsite Levy	
Off-Site Levy – Per Parcel	\$200.00
Subdivision Time Extension	
First Time Request	\$100.00
Additional Requests	\$200.00
Subdivision Refunds	
Prior to Circulation	100% refund of fee
After Circulation	75% refund of fee
After Site Inspection	No Refund

Source: http://www.clearwatercounty.ca/Home/DownloadDocument?docId=f795251a-a898-4b08-ba47-2e96d7310045



Real Property Report	Fee (last updated 2017)
Real Property Report – Compliance Request	\$80.00

 $Source: \underline{http://www.clearwatercounty.ca/Home/DownloadDocument?docld=f795251a-a898-4b08-ba47-2e96d7310045}$

Appeals		Fee (last updated 2017)
Developm	ent Permit Appeal*	\$300.00
Subdivision	Appeal*	\$300.00
		ld the appeal be withdrawn before six working
davs (i.e. wa	orkina davs do not include Saturdavs.	Sundays or holidays) of the scheduled date of

days (i.e. working days do not include Saturdays, Sundays or holidays) of the scheduled date of appeal where the date of the appeal is deemed to be one of the six days, the appeal fee will be 75 percent refunded.

Source: http://www.clearwatercounty.ca/Home/DownloadDocument?docId=f795251a-a898-4b08-ba47-2e96d7310045

Land Use Amendment	Fee (last updated 2017)
Rezone to:	
"A" "CR" "CRA" "CRMI" "HR" "LR" "RR" "RE"	\$500 + \$100 per lot
"P" "LI" "IA"	\$500 + \$35 per acre
"I" "HD" "HC" "RF" "MHP"	\$1000 + \$35 per acre
Land Use Amendment Refunds	
After First Reading	50% refund of fee
After Second Reading	25% refund of fee

Source: http://www.clearwatercounty.ca/Home/DownloadDocument?docld=f795251a-a898-4b08-ba47-2e96d7310045





8. BUSINESS SUPPORT PROGRAMS AND SERVICES

8.1 National and Provincial Support Organizations





Table 34: Nation-Wide Business Support

Federal Programs/Agencies		
Name	URL	
Industry Canada: Information for Businesses	https://www.canada.ca/en/services/business.html	
Canadian Chamber of Commerce	http://www.chamber.ca/	
Invest in Canada	https://www.international.gc.ca/investors-investisseurs/index.aspx?lang=eng	
Futurpreneur Canada	http://www.futurpreneur.ca/en/	
Business Development Bank of Canada	https://www.bdc.ca/en/pages/home.aspx	
Canada Business Network	https://www.canada.ca/en/services/business.html	
Export Development Canada	http://www.edc.ca/en/Pages/default.aspx	
Innovation, Science and Economic Development Canada	http://www.ic.gc.ca/eic/site/icgc.nsf/eng/home	
Human Resources and Skills Development Canada: Jobs and Training	https://www.canada.ca/en/services/jobs.html	
National Research Council of Canada	https://nrc.canada.ca/en	
Fundica	https://www.fundica.com/	
CoopZone	http://www.coopzone.coop/	
Tools and Financing for Aboriginal Business	https://www.ccab.com/tfab/	
Indigenous Business Services	https://canadabusiness.ca/programs/aboriginal- business-development-services-1/	
Start Up Canada	https://www.startupcan.ca/	

Source: McSweeney & Associates

Jerry Pratt: Economic Development Officer Office: 403.845.4444 | Fax: 403.845.7330 Email: JPratt@clearwatercounty.ca Web: clearwatercounty.ca/

| 45



Local/Regional Support 8.2

Below is a list of agencies at the local/regional level involved in business support and development. This is only a subset of the institutions; more can be found here:



Government of Alberta Small Business Resources:

https://smallbusiness.alberta.ca/

Table 35: Local, Regional and Provincial Business Support Networks

Local/Regional/Provincial Progrmas/Agencies		
Name	URL	
Inno-Tech Alberta	https://innotechalberta.ca/	
The Business Link	https://businesslink.ca/	
Alberta Women Entrepreneurs	https://canadabusiness.ca/programs/alberta-women- entrepreneurs-1/	
Community Futures East Parkland	http://eastparkland.albertacf.com/frontpage	
Alberta Chambers of Commerce, AB	http://www.abchamber.ca/	
Albert Innovates	https://albertainnovates.ca/	
Clearwater County and District Chamber of Commerce	https://www.Clearwater Countychamber.ca/	
Western Economic Diversification Canada	https://www.canada.ca/en/western-economic- diversification.html	
Catapult Entrepreneurs	https://www.catapultentrepreneurs.ca/	
Alberta's agri-food industry	https://investalberta.ca/industry-profiles/agri-foods/	
Central Alberta Access Prosperity	https://accessprosperity.ca/	

Source: McSweeney & Associates, Clearwater County.

Jerry Pratt: Economic Development Officer Office: 403.845.4444 | Fax: 403.845.7330 Email: JPratt@clearwatercounty.ca



8.3 Education and Training



The following are only a subset of the many recognized universities and colleges in the region. A comprehensive list of Alberta colleges and universities can be found here: http://www.collegealberta.info/

Post-secondary Institutions		
Institution Name	Key Programs	Location/contact
Clearwater College	Biblical Studies	Caroline, AB
	2.0.000.000	http://www.clearwatercollege.com/
	Literacy, high school upgrading, accounting and Microsoft software	40.3.4 EO C+
Rocky Community	programs, part of the Campus	4934 50 St,
Learning Council	Central Alberta network which has online diploma and certificate	Rocky Mountain House, AB https://www.rockyclc.ab.ca/
	programs	
	35 major or track choices in	
Burman University	bachelor's degree programs in their Division of	6730 University Dr, Lacombe,
	Science, School of Business, and School of Education.	https://www.burmanu.ca/
	RDC offers more than 100 different	
Red Deer College	credit programs, housed in seven Schools: trades, certificates,	100 College Blvd, Red Deer,
Red Beer eenege	diplomas, graduate certificates	https://www.oldscollege.ca/
	and applied degrees	
	Delivers a variety of certificate, diploma and applied degree	4500 50 St, Olds, AB
Olds College	options as well as trades and	(403) 556-8281
	apprenticeship training.	

Source: McSweeney and Associates



8.4 Financial and Real Estate Institutions

Financial Institutions:

ATB Financial

4515 52 Ave, Rocky Mountain House, AB T4T 1A6 (403) 845-2811

www.atb.com



5039 50 Ave, Caroline, AB TOM 0M0 (403) 302-5700

www.atb.com

Assante Financial Management Ltd.

5204 49 Street, Rocky Mountain House, AB T4T 1G7 (403) 845-2822

www.assante.com

CIBC

5003 50 St NW, Rocky Mountain House, Clearwater County, AB (403) 845-3357 www.CIBC.ca

Rocky Credit Union

5035 49 St, Rocky Mountain House, AB T4T 1C1 (403) 845-2861 https://www.rockycreditunion.com/

Scotiabank

5038 49 St, Rocky Mountain House, AB T4T 1C1 (403) 845-3331 www.scotiabank.com

Investors Group Financial Services

4616 47 Ave, Rocky Mountain House, AB T4T 1C8 (403) 845-7188 www.investorsgroup.com

• 0 •



Real Estate Institutions

RE/MAX Real Estate Central Alberta (RMH)

4624 47 St, Rocky Mountain House, AB T4T 1C8 (403) 844-3030



Andersons Home & Rental Property

4515 62 St, Rocky Mountain House, AB T4T 1G1

Allan Furlotte Coldwell Banker Ontrack

4424 46 St, Rocky Mountain House, AB T4T 1C7 (403) 844-3856

Clearwater Realty, Ltd

4817 50 St, Rocky Mountain House, AB T4T 1C2 (403) 871-3333

Century 21 Westcountry Realty Ltd.

4915 50 St, Rocky Mountain House, AB T4T 1C2 (403) 845-7772



Jerry Pratt: Economic Development Officer Office: 403.845.4444 | Fax: 403.845.7330 Email: <u>JPratt@clearwatercounty.ca</u> Web: <u>clearwatercounty.ca/</u>

| 49



8.5 Local Media

Table 36: Radio

Media	Frequency
B94 - CHBW -FM (Rocky Mountain House)	94.5 FM
Shine FM – CKRD-FM (Red Deer)	90.5 FM
Sunny 94 – CKRD-FM (Lacombe)	94.1 FM
Real Country 95.5 – CKGY-FM (Red Deer)	95.5 FM
98.9 Zed FM – CIZZ-FM (Red Deer)	98.9 FM
X100.7 - CKRI-FM (Red Deer)	100.7 FM
Big 105 - CHUB-FM (Red Deer)	105.5 FM
106.7 The Drive – CFDV-FM (Red Deer)	106.7 FM
KRAZE 101.3 - CKIK-FM (Red Deer)	101.3 FM



Source: McSweeney and Associates

Table 37: Newspaper, Print or Online

Newspapers	Frequency
The Mountaineer	http://www.rock-e.ca/
The Western Star	https://www.thewesternstar.net/
Red Deer Advocate	https://www.reddeeradvocate.com
Red Deer Express	https://www.reddeerexpress.com



Source: McSweeney and Associates



8.6 Communications Infrastructure

In late March, Clearwater County received \$200,000 matching grant under the Community and Regional Economic Support (CARES) program of the Economic Development and Trade Department, and is in the process of developing a Broadband Strategic Action Plan, which will help connect more businesses to the internet, create jobs and benefit the broader rural community development.



Table 38: Communications Infrastructure

Cable Services			
Name of Provider	Service Area		
Shaw Communications	Rocky Mountain House		
Telus	Rocky Mountain House, limited areas		
	Internet Services		
Name of Provider	Service Area		
Shaw Communications	Rocky Mountain House		
Telus	Clearwater County via Cell Towers		
TekSavvy Solutions Inc.	Clearwater County via towers		
Xplorenet	Clearwater County via Towers and Satellite		
Harewaves	Clearwater County via towers		
Phone Services			
Name of Provider	Service Area		
Shaw	Clearwater County		
TELUS	Clearwater County		

Source: Clearwater County



9. TOURISM

David Thompson Country Regional Tourism is a partnership consisting of Clearwater County, the Town of Rocky Mountain House, the Village of Caroline, and the Chambers of Commerce in Caroline, Rocky Mountain House and Nordegg. This partnership is focused on promoting growth through the local tourism industry.



Nordegg, a part of Clearwater County, exists today mostly because of its tourism assets. The Nordegg Heritage Centre is run by Clearwater and is housed in the hamlet's old yellow school on the main street. It is also home to the Nordegg Miners Cafe and Coliseum Gift Shop. Tours of the Brazeau Collieries National Historic Site can be booked at the Heritage Centre Desk.

For more information please call: (403) 721-2625

Hours: 9:00 am to 5:00 pm, May long weekend to the September long weekend.

Hundreds of Attractions in the Area!

Hiking, Swimming, Fishing, Off Road Vehicles, Mountain biking, Paddling, Boat nac Canoe Rentals, Agricultural Tours, Mountain Climbing, Geocaching, Golfing, Museums, Historic sites, Retail Outlets, and so much more! See all attractions here: https://davidthompsoncountry.ca/attractions/ and http://www.clearwatercounty.ca/p/activities

More than 45 Campsites to Explore!

See Campina

http://www.clearwatercounty.ca/p/campgrounds

Other accomodatoins:

Include Bed & Breakfast, RV Parks, Guest Ranch & Farm Stays, Hostel, Hotel, Motel & Inn, Lodges & Cabins. See the following links for more information: : https://davidthompsoncountry.ca/listings_category/accommodation/



10. QUALITY OF LIFE


10.1 Lifestyle

The community of Clearwater County has a solid housing sector and is a growing community. The community has a comprehensive healthcare and social assistance system, as well as a variety of facilities and programs to support recreation and wellbeing.













10.2 Health Service

The following is a list of available health services in the community.



Rocky Mountain House Health Centre

5016 52 Ave, Rocky Mountain House, AB T4T 1T2

(403) 845-3347

www.albertahealthservices.ca

Heritage Family Services

5817 60 Ave, Rocky Mountain House, AB T4T 1K2

(403) 871-3604

www.heritagefamilyservices.com

Alberta Health Services - Mental Health

5016 52 Ave, Rocky Mountain House, AB T4T 1T2

(403) 844-5235

www.albertahealthservices.ca

Primary Care Network

4809 47 Ave, Rocky Mountain House, AB T4T 1A8

(403) 845-3050

www.rockypcn.com

Dr. Bruce Rudkin (chiropractor)

4835 50 St, Rocky Mountain House, AB T4T 1A8 (403) 845-2111

Aspen Dental Clinic

5216 50 Ave, Rocky Mountain House, AB (403) 845-3111

www.aspen-dental.ca

Burden Bearers Counselling Centre

5136 48 St, Rocky Mountain House, AB T4T 1M5 (403) 845-3419

https://www.burdenbearers.ca/

West Country Family Service Association

4934 50 St, Rocky Mountain House, AB T4T 1G7 (403) 845-2033

albertahealthservices.ca

Rocky Dental Clinic

5111 49 St, Rocky Mountain House, AB T4T 1B8 (403) 845-4476

Mountainview Dental Centre

5040A 50 St, Rocky Mountain House, AB V7J 1C6 (403) 845-7868

https://www.mountainviewdentalrocky.ca/

Daniela L Roitberg Pro Corporation (Dentistry)

5010 50 Ave, Rocky Mountain House, AB T4T 1W9 (403) 845-3200

Rocky Eye Care Centre

5040 B - 50th Street, Rocky Mountain House, AB, T4T 1A5 (403) 845 2780https://reddeereyecare.com/

Best Optical & Glass Gallery

5010 50 Ave, Rocky Mountain House, AB T4T 1A9 (403) 845-6048

Eyes & Ears Optical & Hearing Co.

101 4809 47 Ave, Rocky Mountain House, AB T4T 1C8 (403) 871-2020

http://eyesandearsclinic.ca/



10.3 Community Protection Services



Table 39: Protective Services

Protective Services		
Service	Service Provider	Contact Information
Police	Royal Canadian Mounted Police (RCMP) – Rocky Mountain House	4428 45 St, Rocky Mountain House, AB T4T 1P3 Administration: 403.845.2882 Complaint Line: 403.845.2881
Police	Royal Canadian Mounted Police (RCMP) – Sundre	215 - 6 Avenue NE, Sundre, AB TOM 1X0 Administration: 403.638.3675 Complaint Line: 403.638.3655
Police	Royal Canadian Mounted Police (RCMP) – Rimbey	Box 919, Rimbey, AB TOC 2J0 Administration: 403.843.2224 Complaint Line: 403.843.2223
Police	Royal Canadian Mounted Police (RCMP) – Innisfail	4904 - 45 Avenue, Innisfail, AB T4G 1N8 Administration: 403.227.3342 Complaint Line: 403.227.3341
Police	Clearwater County Highway Patrol	
Fire	Rocky Mountain House Fire Department	4920 52 St, Rocky Mountain House, AB T4T 1E5 Business Hours: 403-845-4444 / 24 Hour On- Call Emergency: 403-845-2200
Ambulance	Alberta Health Services	911 (emergency)



Emergency Shelters / Resource Centres		
Shelter/ Resource	Service Provider	Contact
Family Service Centre	FCSS – Family & Community Support Services	Christenson Sports & Wellness Centre 5332 50 St, Rocky Mountain House, AB T4T 1G7 (403) 845-3720
Family Service Centre	Aboriginal Neighbourhood Place Society	4917 - 52 Street, Rocky Mtn. House, AB, T4T 1B5 (403) 845-2788
Family Service Centre	O'Chiese Child Welfare	(403) 989-3949
Family Service Centre	Sunchild Child Welfare	(403) 989-3956 or (403) 989-3955
Family Service Centre	First Nations and Inuit Health Branch, Health Canada	Bighorn • 403-721-2262 Sunchild • 403-989-3962 O'Chiese • 403-989-3900
Housing Support	Metis Urban Housing	5840 - 60 Ave, Rocky Mountain House, AB 403-845-7077 • 403-846-1204 (C)
Resource and Support Centre	NADAP - National Native Addictions Drug Abuse Program	Cuisine Strawberry, O'Chiese (403) 989-3900 Mavis Redcalf, Sunchild (403) 989-3962 Jason Hunter, Bighorn Wesley First Nations (403) 721-2262
Resource and Support Centre	Alberta Alcohol and Drug Abuse Commission	(866) 332-2322
Resource and Support Centre	Burden Bearers Marriage and Family Counselling	(403) 845-3419
Resource and Support Centre	Native Counselling Service	(403) 347-4377
Resource and Support	GOEL Counselling Services	(403) 845-2033
Resource and Support Centre	Rocky Aboriginal Employment Services	Unit A, 5013 - 50 Street, RMH, AB, T4T 1A9 (403) 845-6405
Resource and Support Centre	Rocky Native Friendship Centre	4917 - 52nd St., Rocky Mountain House, AB T4T 1B4 (403) 845-2788
Resource and Support Centre	Sunchild Headstart Program	(403) 989-3909
Resource and Support	Sunchild Social Services	(403) 989-3787
Resource and Support	Yellowhead Community Corrections	(403) 989-2550
Resource and Support	Barb Hudson - Life Coach	(403) 845-6099
Daycare	Sunchild Daycare	(403) 989-2467
Food Bank	The Lord's Food Bank	4923 52 St, Rocky Mountain House, AB T4T 1E3 (403) 845-7546

Source: McSweeney & Associates and the Clearwater County





10.4 Education

Table 40: Elementary and Secondary Schools

Elementary and Secondary Schools		
Name	Address	Contact:
Kootenay School	5821 65 Ave, Rocky Mountain House, AB T4T 1N6	(403) 845-2142
Leslieville Elementary School	Box 70, Leslieville, AB TOM 1H0	(403) 729-3830
École Rocky Elementary School	4703 50 Ave, Rocky Mountain House, AB T4T 1B9	(403) 845-3541
Condor Elementary School	725 Condor Rd, Condor, AB TOM 0P0	(403) 729-3868
David Thompson School	RR1, Clearwater County, AB TOM 0P0	(403) 729-3930
West Central High School	5506, 50th Street, Rocky Mountain House, AB T4T 1W7	(403) 845-3711
Rocky Christian School	5204 54 Ave, Rocky Mountain House, AB T4T 1G9	(403) 845-3516
St. Dominic Catholic High School	5502 50 St, Rocky Mountain House, AB T4T 1W6	(403) 845-5313
St. Matthew Catholic School	5735 58th St, Rocky Mountain House, AB T4T 1S2	(403) 845-2836
Caroline School	5027 48 Ave, Caroline, AB T0M 0M0	(403) 722-3833
Visions Outreach	4934 50 St, Rocky Mountain House, T4T 1B2	(403) 844-2355

Source: Clearwater County





10.5 Recreational Facilities

The area is well known for its many natural attractions and its history. This includes Abraham Lake, Nordegg, the North Saskatchewan River, the Rocky Mountain House National Historic site, the Ya Ha Tinda, Crescent Falls, Siffleur Falls, and many mountains, rivers, lakes, and wilderness areas. Common activities include camping, hiking, OHV trails, horseback trail rides, canoeing, kayaking, and mountain climbing. Below are facilities available to residents

Table 41: Recreation, Culture and Sports Facilities

	Recreation Facilities
	Community Centers
Lou Soppit Community Centre	Rocky Mountain House, AB
	Community Halls
Alhambra Community Hall	Hamlet of Alhambra
Arbutus Community Hall	Township Rd 38-5, Alhambra, AB TOM 0C0
Aurora Community Hall	Highway 761
Bingley Community Hall	Range Rd 6-1, off Highway 12, Rocky Mountain House
Butte Community Hall	Township Rd 37-3
Buster Creek Community Hall	Crimson Lake
Condor Community	Hamlet of Condor
Frisco Community Hall	6100 Cowboy Trail, Alder Flats, AB TOC 0A0
Evergreen Community Hall	44046 Township Road 38-0
Everdell Community Hall	Range Rd 7-3, Alhambra, AB T0M 0C0
Dovercourt Hall	Clearwater County, AB TOM 0M0
Ferrier Community Hall	24 Ferrier Road, Rocky Mountain House, AB T4T 2A4
Frisco Community Hall	72080 Township Road 40-5A
Gimlet Community Hall	412079 Range Road 4-3
Gwendale Community Hall	
Hardindell Community Hall	384089, Highayw 752
Leslieville Community Hall	Hamlet of Leslieville
Nordegg Community Hall	Hamlet of Nordegg

Jerry Pratt: Economic Development Officer Office: 403.845.4444 | Fax: 403.845.7330 Email: JPratt@clearwatercounty.ca



Sports Facilities		
Christenson Sports & Wellness Centre	5332 50 St, Rocky Mountain House, AB T4T 1G7	
Kurt Browning Arena	5103 48 Ave, Caroline, AB TOM 0M0	
	Parks and Trails	
Crimson Lake Provincial Park	Clearwater County	
Rocky Mountain House National Historic Site	Just outside Rocky Mountain House, Parks Canada	
Brazeau Collieries Mine National Historic Site	Nordegg, Clearwater County	
Ram Falls Provincial Campground	Clearwater County, Alberta Parks	
Crescent Falls Provincial Campground	Clearwater County, Alberta Parks	
Siffleur Falls Trail Head	Clearwater County, Alberta Parks	
Abraham Lake area	Clearwater County, many trails for hikers, horseback and OHV users, and many random camping sites	

Source: Clearwater County



10.6 Local Events

The area hosts the following events/festivals on a reoccurring basis:



Figure 10: Local Events and Festivals

Event	Area	When
Snowy Saturdays	Crimson Lake	Saturdays, January - March
Rocky's Freezin' For A Reason Polar Bear Dip	Crimson Lake	February
Small Town Smack Down, bull riding event	Caroline	April
Bighorn Rodeo, parade	Caroline	May
Rocky Pro Rodeo, parade	Rocky Mountain House	June
Fat Tire Festival	Nordegg area	June
Canada Day Celebration	Rocky National Historic Site	July 1
Prentice Creek Horse Trials	Rocky Mountain House area	July
Marketplace on Main	Rocky Mountain House	Thursdays, July - August
Nordegg Days	Nordegg	August
Leslieville Antique Days	Leslieville	August
Crimson Lake Trail Run	Crimson Lake	August
WPCA Chuckwagon Races	Rocky Mountain House	August
Lions Demolition Derby	Rocky Mountain House	August
Festival of Trees, Parade of Lights	Rocky Mountain House	November
Christmas Light Up	Caroline	December
Fur Trade Christmas	Rocky National Historic Site	December
Riverview Country Christmas	Rocky Mountain House	December (3 weeks)
Rocky Air Show	Rocky Mountain House	July or Aug of 2020 (every 2 years)

Source: Clearwater County



APPENDIX: FEDERAL AND PROVINCIAL ECONOMIC DEVELOPMENT SUPPORT PROGRAMS

Capital	Web
AgriCompetitiveness Program	http://www.agr.gc.ca/eng/programs-and- services/agricompetitiveness- program/?id=1517335776475
Canada Small Business Financing Program - Industry Canada	http://www.ic.gc.ca/eic/site/csbfp- pfpec.nsf/eng/Home
Futurpreneur Canada Newcomer Program	https://www.futurpreneur.ca/en/get- started/financing-and-mentoring/newcomer/
Investments in Forest Industry Transformation	http://www.nrcan.gc.ca/forests/federal- programs/13139
Metis Voyageur Development Fund	http://www.mvdf.ca/
SD Tech Fund	https://www.sdtc.ca/en/apply/funds/
Strategic Innovation Fund: Stream 2	http://www.ic.gc.ca/eic/site/125.nsf/eng/home
Aboriginal Economic Partnerships Program (AEPP)	https://www.alberta.ca/aboriginal-economic- partnerships-program.aspx
Alberta Investor Tax Credit (AITC)	https://www.alberta.ca/alberta-investor-tax- credit.aspx
Capital Investment Tax Credit (CITC)	https://www.alberta.ca/capital-investment-tax- credit.aspx
Alberta Innovates - Clean Technology Business Innovation (CTBI) Voucher Program	https://albertainnovates.ca/funding-clean- technology/climate-change-innovation-and- technology-framework-ccitf/#CTD
Alberta Enterprise Corporation	http://www.alberta-enterprise.ca/
CIP Project-Based grant	https://www.alberta.ca/cip-project-based- grant.aspx
CIP Operating grant	https://www.alberta.ca/cip-operating-grant.aspx
CIP Major Cultural and Sport Events grant	https://www.alberta.ca/cip-major-cultural-sport- events-grant.aspx
Western Diversification Program	https://www.wd-deo.gc.ca/eng/301.asp
Economic Development Initiative	https://www.wd-deo.gc.ca/eng/11564.asp



Community Development	Web
Tourism Growth Innovation Fund	https://www.alberta.ca/tourism-growth-innovation- fund.aspx
Project Macro Grant	https://www.alberta.ca/project-macro-grant.aspx
Project Micro Grant	https://www.alberta.ca/project-micro-grant.aspx
Engagement operating grant program	https://open.alberta.ca/publications/engagement -operating-grant-program-guidelines
Leadership and certification operating grant program guidelines	https://open.alberta.ca/publications/leadership- and-certification-operating-grant-program- guidelines
Alberta Blue Cross - Healthy Communities Grant	https://www.ab.bluecross.ca/aboutus/healthy- communities-grant.php
Alberta Indigenous Solar Program	http://indigenous.alberta.ca/AISP.cfm
Alberta Municipal Water/Wastewater Partnership (AMWWP)	http://www.transportation.alberta.ca/2719.htm
First Nations Development Fund Grant Program	http://indigenous.alberta.ca/FNDF-Grant- Program.cfm
Alberta Community Resilience Program	http://aep.alberta.ca/water/programs-and- services/alberta-community-resilience- program/default.aspx



Commercialization	Web
Canadian Technology Accelerators	http://www.international.gc.ca/trade- commerce/cta-atc/index.aspx?lang=eng
Agrilnnovate Program	http://www.agr.gc.ca/eng/programs-and- services/agriinnovate-program/?id=1515682916298
CDMN Soft Landing Program	https://cdmn.ca/program/soft-landing
Industrial Research Assistance Program (IRAP) - National Research Council Canada	http://www.nrc- cnrc.gc.ca/eng/ibp/irap/about/index.html
Investments in Forest Industry Transformation	http://www.nrcan.gc.ca/forests/federal- programs/13139
SD Tech Fund	https://www.sdtc.ca/en/apply/funds/
Aboriginal Business and Entrepreneurship Development	https://canadabusiness.ca/programs/aboriginal- business-and-entrepreneurship-development-1/
Alberta Innovates - Cross Sectoral Investments (Alberta Innovation Voucher and Micro-Voucher Programs)	https://albertainnovates.ca/funding- entrepreneurial-investments/alberta-innovation- voucher/
Alberta Innovates - Cross Sectoral Investments (Product Demonstration Program)	https://albertainnovates.ca/funding- entrepreneurial-investments/product- demonstration-program/
Alberta Innovates - Cross Sectoral Investments (Alberta-Jalisco Innovation and Commercialization Program)	https://albertainnovates.ca/funding- entrepreneurial-investments/alberta-china/
Strategic and international technology partnerships	https://www.alberta.ca/strategic-international- technology-partnerships.aspx
Alberta Innovates - Clean Technology Commercialization Program	https://albertainnovates.ca/funding-clean- technology/climate-change-innovation-and- technology-framework-ccitf/#CTD
Canadian Agricultural Partnership: Products to Markets	https://cap.alberta.ca/CAP/program/MARKETS_S MALL
Canadian Agricultural Partnership: Value- Added Products to Markets	https://cap.alberta.ca/CAP/program/MARKETS_LA RGE
Alberta-Europe Technology Collaboration Fund	http://www.gccir.ca/alberta-europe- collaboration-fund/



Media (Digital and Other)	Web
Canadian Media Fund	http://www.cmf-fmc.ca/funding- programs/convergent-stream/
Canadian Film or Video Production Services Tax Credit (PSTC)	https://www.canada.ca/en/canadian- heritage/services/funding/cavco-tax-credits/film- video-production-services.html
Theatre Individual Project Funding	https://www.affta.ab.ca/funding/find- funding/theatre-individual-project-funding-0
Major Arts Presenters Operating Funding	https://www.affta.ab.ca/funding/find- funding/major-arts-presenters-operating-funding
Emerging Curator Fellowship	https://www.affta.ab.ca/funding/find- funding/emerging-curator-fellowship
Visual Arts and New Media Individual Project Funding	https://www.affta.ab.ca/funding/find- funding/visual-arts-and-new-media-individual- project-funding
Public Art Galleries Operating Funding	https://www.affta.ab.ca/funding/find- funding/public-art-galleries-operating-funding
Film and Video Arts Scholarship	https://www.affta.ab.ca/funding/find-funding/film- and-video-arts-scholarship
Indigenous Arts Individual Project Funding	https://www.affta.ab.ca/funding/find-funding
Professional Performing Arts Organizations Operating Funding	https://www.affta.ab.ca/funding/find- funding/professional-performing-arts-organizations- operating-funding
Provincial Arts Service Organizations Operating Funding	https://www.affta.ab.ca/funding/find- funding/provincial-arts-service-organizations- operating-funding
Film and Video Individual Project Funding	https://www.affta.ab.ca/funding/find-funding/film-and-video-individual-project-funding
Arts Presenting Project Funding	https://www.affta.ab.ca/funding/find-funding/arts- presenting-project-funding
Community Support Organizations Operating Funding	https://www.affta.ab.ca/funding/find- funding/community-support-organizations- operating-funding



Media (Digital and Other)	Web
Organizations: Arts Project Funding	https://www.affta.ab.ca/funding/find- funding/organizations-arts-project-funding
Music Individual Project Funding	https://www.affta.ab.ca/funding/find- funding/music-individual-project-funding
Dance Individual Project Funding	https://www.affta.ab.ca/funding/find- funding/dance-individual-project-funding
Indigenous Arts Projects for Organizations	https://www.affta.ab.ca/funding/find- funding/indigenous-arts-projects-organizations
Screen-based Production Grant	https://www.alberta.ca/screen-based-production- grant.aspx
Alberta Project Script Development Grant	https://www.alberta.ca/alberta-project-script- development-grant.aspx
Post-Production, Visual Effects and Digital Animation Grant (PPG)	https://www.alberta.ca/post-production-visual- effects-digital-animation-grant.aspx
Cultural Industry Support Organizations Operating Grant	https://www.alberta.ca/cultural-industry-support- organizations-operating-grant.aspx
Cultural Industry Organizations Project Grant	https://www.alberta.ca/cultural-industry- organizations-project-grant.aspx

Energy	Web
Canadian Industry Program for Energy Conservation (CIPEC)	http://www.nrcan.gc.ca/energy/efficiency/industry/cipec/5153
IESO Conservation Fund	http://www.ieso.ca/get-involved/funding- programs/conservation-fund/cf-overview
ecoENERGY Efficiency for Industry Program: ISO 50001	http://www.nrcan.gc.ca/energy/efficiency/industry/financial-assistance/5387
Save on Energy	https://www.saveonenergy.ca/Business.aspx
SD Tech Fund	https://www.sdtc.ca/en/apply/funds/
Alberta Indigenous Community Energy Program	http://indigenous.alberta.ca/AICEP.cfm
Alberta Innovates - Clean Energy (Clean Technology)	https://albertainnovates.ca/funding-clean- technology/

Jerry Pratt: Economic Development Officer Office: 403.845.4444 | Fax: 403.845.7330 Email: JPratt@clearwatercounty.ca



Alberta Innovates - Clean Energy (Advanced Hydrocarbons)	https://albertainnovates.ca/funding-advanced- hydrocarbons/
Alberta Innovates - Water and Land (Tailings Management)	https://albertainnovates.ca/funding/water-and- land/tailings-management/
Petrochemicals Diversification Program	https://www.alberta.ca/petrochemicals- diversification-program.aspx
Coal Community Transition Fund	https://www.alberta.ca/coal-community- transition-fund.aspx
Alberta Innovates - Clean Energy (Advanced Hydrocarbons)	https://albertainnovates.ca/funding-advanced- hydrocarbons/
Alberta Innovates - Clean Technology Facilities Support Program	https://albertainnovates.ca/funding-clean- technology/climate-change-innovation-and- technology-framework-ccitf/#CTD
Alberta Indigenous Solar Program	https://www.alberta.ca/alberta-indigenous-solar- program.aspx

Export	Web
Canadian Commercial Corporation (CCC)	http://www.ccc.ca/
New Exporters to Border States (NEBS)	http://www.canadabusiness.ca/eng/program/222
CanExport Program	http://international.gc.ca/canexport/index.aspx?lang=eng
Expanding Market Opportunities Program	http://www.nrcan.gc.ca/forests/federal- programs/13133
Export Market Access - A Global Expansion Program	http://exportaccess.ca/en/home
Going Global Innovation	http://tradecommissioner.gc.ca/funding- financement/ggi-vmi/index.aspx?lang=eng
Alberta Innovates - Cross Sectoral Investments (Industry Associates Programs)	https://albertainnovates.ca/funding- entrepreneurial-investments/export-readiness- voucher/
Alberta Innovates - Cross Sectoral Investments (Export Readiness Micro- Voucher program)	https://albertainnovates.ca/funding- entrepreneurial-investments/industry-associates- program/
SME Export Support Fund	https://www.alberta.ca/export-support-fund.aspx
Value-Added Products to Markets	https://cap.alberta.ca/CAP/program/MARKETS LA RGE



Human Resources and Training	Web
Apprenticeship Job Creation Tax Credit - Canada Revenue Agency	http://www.cra-arc.gc.ca/tx/ndvdls/tpcs/ncm-tx/rtrn/cmpltng/ddctns/lns409-485/412/jctc-eng.html
Canada Summer Jobs	https://www.canada.ca/en/employment-social-development/services/funding/canada-summer-jobs.html
Canadian Institutes of Health Research	http://www.cihr-irsc.gc.ca/e/37788.html
Concierge Service - Government of Canada	http://concierge.portal.gc.ca/about-us
Industrial Research Assistance Program (IRAP) - National Research Council Canada	http://www.nrc- cnrc.gc.ca/eng/ibp/irap/about/index.html
MITACS Accelerate	http://www.mitacs.ca/accelerate
MITACS Elevate	https://www.mitacs.ca/en/programs/elevate/program-details
NSERC CRD	http://www.nserc-crsng.gc.ca/Professors- Professeurs/RPP-PP/CRD-RDC_eng.asp
Skills Link Program	http://www.servicecanada.gc.ca/eng/epb/yi/yep /newprog/skillslink.shtml
Youth Employment Program - National Research Council Canada	http://www.nrc- cnrc.gc.ca/eng/irap/services/youth initiatives.html
Alberta Innovates - Cross Sectoral Investments (Alberta Entrepreneurship Incubator Program)	https://albertainnovates.ca/funding- entrepreneurial-investments/entrepreneur- incubator/
Alberta Innovates - Clean Technology Development (CTD) program	https://albertainnovates.ca/funding-clean- technology/climate-change-innovation-and- technology-framework-ccitf/#CTD
Alberta Innovates - Clean Technology Networks Program	https://albertainnovates.ca/funding-clean- technology/climate-change-innovation-and- technology-framework-ccitf/#CTD
Alberta Innovates - Clean Technology Facilities Support Program	https://albertainnovates.ca/funding-clean- technology/climate-change-innovation-and- technology-framework-ccitf/#CTD
Tourism Entrepreneurship Startup Seminar	https://www.alberta.ca/tourism-entrepreneurship- programs.aspx/
Tourism Entrepreneurial Support	https://www.alberta.ca/diversifying- economy.aspx#toc-4



Human Resources and Training	Web
Youth Agriculture Education	https://cap.alberta.ca/CAP/program/YOUTH_EDU CATION
Canada-Alberta Job Grant	https://www.alberta.ca/canada-alberta-job- grant.aspx
Summer Temporary Employment Program (STEP)	https://www.alberta.ca/step.aspx
Training for Work programs	https://www.alberta.ca/training-work- programs.aspx
Indigenous Tourism	https://www.alberta.ca/indigenous-tourism.aspx
Leadership and certification operating grant program guidelines	https://open.alberta.ca/publications/leadership- and-certification-operating-grant-program- guidelines
Indigenous Relations' (IR) First Nations Consultation Capacity Investment Program	http://indigenous.alberta.ca/documents/FNCCIP- Overview.pdf?0.7253097766318577

Research and Development	Web
Agrilnnovation Program	http://www.agr.gc.ca/eng/programs-and- services/agriinnovate- program/?id=1515682916298
AgriScience Program	http://www.agr.gc.ca/eng/programs-and- services/agriscience-program- projects/?id=1516993063537
Canada Foundation for Innovation	http://www.innovation.ca/en/OurFunds
Canadian Institutes of Health Research	http://www.cihr-irsc.gc.ca/e/37788.html
Canadian International Innovation Program (CIIP)	http://tradecommissioner.gc.ca/funding-financement/ciip-pcii/index.aspx?lang=eng
Communications Research Centre Canada - Industry Canada	http://www.crc.gc.ca/eic/site/069.nsf/eng/h 000 22.html
Automotive Partnership Canada	http://www.apc-pac.ca/index_eng.asp
Canada Foundation for Innovation	https://www.innovation.ca/awards/innovation- fund
Canadian Institutes of Health Research	https://www.sdtc.ca/en/funding/funds/nextgen



Research and Development	Web
College and Community Innovation Program & Applied Research and Development Grants	http://www.nserc-crsng.gc.ca/Professors- Professeurs/RPP-PP/ARD-RDA eng.asp
Industrial Research Assistance Program (IRAP) - National Research Council Canada	http://www.cra-arc.gc.ca/sred/
MITACS Accelerate	http://ito.ic.gc.ca/eic/site/ito- oti.nsf/eng/h 00022.html
New Directions Research Program - OMAFRA	http://ito.ic.gc.ca/eic/site/ito- oti.nsf/eng/h 00837.html
NSERC Engage R&D	http://www.nrc- cnrc.gc.ca/eng/irap/services/youth initiatives.ht ml
Collaborative Technology Development and Demonstration Stream	http://www.ic.gc.ca/eic/site/125.nsf/eng/00002. html
Aboriginal Business and Entrepreneurship Development	https://canadabusiness.ca/programs/aboriginal- business-and-entrepreneurship-development-1/
Alberta Innovates - Bio Sector - Guest Speaker Support Program	https://albertainnovates.ca/funding-prion/guest- speaker-support-program/
Alberta Innovates - Clean Energy (Advanced Hydrocarbons)	https://albertainnovates.ca/funding-advanced- hydrocarbons/
Alberta Innovates - Clean Energy (Clean Technology)	https://albertainnovates.ca/funding-clean- technology/
Alberta Innovates - Cross Sectoral Investments (Alberta Innovation Voucher and Micro-Voucher Programs)	https://albertainnovates.ca/funding- entrepreneurial-investments/alberta-innovation- voucher/
Alberta Innovates - Cross Sectoral Investments (Alberta Small Business Research and Innovation Initiative)	https://albertainnovates.ca/funding- entrepreneurial-investments/asbiri/
Alberta Innovates - Cross Sectoral Investments (Export Readiness Micro-Voucher program)	https://albertainnovates.ca/funding- entrepreneurial-investments/industry-associates- program/
Alberta Innovates - Clean Technology Development (CTD) program	https://albertainnovates.ca/funding-clean- technology/climate-change-innovation-and- technology-framework-ccitf/#CTD
Alberta Innovates - Clean Technology Commercialization Program	https://albertainnovates.ca/funding-clean- technology/climate-change-innovation-and- technology-framework-ccitf/#CTD



Research and Development	Web
Alberta Innovates - Clean Technology Facilities Support Program	https://albertainnovates.ca/funding-clean- technology/climate-change-innovation-and- technology-framework-ccitf/#CTD
Alberta Innovates - Clean Technology Large-Scale Demonstration and Innovative Deployment Program	https://albertainnovates.ca/funding-clean- technology/climate-change-innovation-and- technology-framework-ccitf/#CTD
Value-Added Products to Markets	https://cap.alberta.ca/CAP/program/MARKETS L ARGE
Strategic Research and Development Grant Program	https://www1.agric.gov.ab.ca/general/progserv.nsf/All/pgmsrv460
Tourism Growth Innovation Fund	https://www.alberta.ca/tourism-growth- innovation-fund.aspx
Alberta-Ontario Innovation Program	http://www.oce-ontario.org/programs/industry- academic-collaboration/albertaontario

Source: McSweeney & Associates

Innovation	Web
Alberta Innovates - Bio Sector - New Collaborations (Prion)	https://albertainnovates.ca/funding-prion/new- collaborations/
Going Global Innovation	http://tradecommissioner.gc.ca/funding-financement/ggi-vmi/index.aspx?lang=eng
Build in Canada Innovation Program (BCIP)	https://buyandsell.gc.ca/initiatives-and- programs/build-in-canada-innovation-program- bcip/overview-of-bcip
Canada Periodical Fund	http://canada.pch.gc.ca/eng/1458744331821
OMF - Music Industry Development	http://www.omdc.on.ca/music/the ontario music fund/music industry development.htm
Canadian International Innovation Program (CIIP)	https://www.tradecommissioner.gc.ca/funding-financement/ciip-pcii/index.aspx?lang=eng
MaRS Catalyst Fund	https://www.marsdd.com/funding/mars-catalyst- fund/
Connect to Innovate	https://www.canada.ca/en/innovation-science- economic-development/programs/computer- internet-access/connect-to-innovate.html



Innovation	Web
Matching Investment Fund - Canadian Dairy Commission (CDC)	http://www.milkingredients.ca/index- eng.php?id=127
Centre of Excellence in Next Generation Networks (CENGN)	http://www.nce-rce.gc.ca/NetworksCentres- CentresReseaux/CECR-CECR/CENGN_eng.asp
Canada's new superclusters	http://www.ic.gc.ca/eic/site/093.nsf/eng/00016.html
Bioenterprise Seed Funding	http://www.bioenterprise.ca/index.cfm?page=see dfund_on
Alberta Innovates - Bio Sector - IDeal Program (Prion)	https://albertainnovates.ca/funding-prion/ideal- program/
Alberta Innovates - Bio Sector - Alberta Bio Future	https://albertainnovates.ca/funding-alberta-bio- future/
Alberta Innovates - Health Innovations - Training and Early Career Development	https://albertainnovates.ca/funding-health- innovations/
Alberta Innovates - Clean Energy (Advanced Hydrocarbons)	https://albertainnovates.ca/funding-advanced- hydrocarbons/
Alberta Innovates - Clean Energy (Clean Technology)	https://albertainnovates.ca/funding-clean- technology/
Alberta Innovates - Cross-Sectoral Investments (Alberta Small Business Research and Innovation Initiative)	https://albertainnovates.ca/funding- entrepreneurial-investments/asbiri/
Alberta Innovates - Cross Sectoral Investments (Product Demonstration Program)	https://albertainnovates.ca/funding- entrepreneurial-investments/product- demonstration-program/
Alberta Innovates - Cross Sectoral Investments (Alberta-China International Technology Partnership Program)	https://albertainnovates.ca/funding- entrepreneurial-investments/alberta-china/
Alberta Innovates - Cross Sectoral Investments (Alberta-China International Technology Partnership Program)	https://albertainnovates.ca/funding- entrepreneurial-investments/alberta-jalisco/
Strategic and international technology partnerships	https://www.alberta.ca/strategic-international- technology-partnerships.aspx
Alberta Innovates - Clean Technology Development (CTD) program	https://albertainnovates.ca/funding-clean- technology/climate-change-innovation-and- technology-framework-ccitf/#CTD
Alberta Innovates - Clean Technology Commercialization Program	https://albertainnovates.ca/funding-clean- technology/climate-change-innovation-and- technology-framework-ccitf/#CTD



Innovation	Web
Alberta Innovates - Clean Technology Facilities Support Program	https://albertainnovates.ca/funding-clean- technology/climate-change-innovation-and- technology-framework-ccitf/#CTD
Alberta Innovates - Clean Technology Large-Scale Demonstration and Innovative Deployment Program	https://albertainnovates.ca/funding-clean- technology/climate-change-innovation-and- technology-framework-ccitf/#CTD
Alberta Innovates - Water and Land (Land and Biodiversity)	https://albertainnovates.ca/funding/water-and- land/land-and-biodiversity/
Alberta Innovates - Water and Land (Tailings Management)	https://albertainnovates.ca/funding/water-and- land/tailings-management/
Irrigation Efficiency	https://cap.alberta.ca/CAP/program/IRR_EFFICIEN CY
Alberta-Europe Technology Collaboration Fund	http://www.gccir.ca/alberta-europe- collaboration-fund/
Visitor Services Innovation Fund	https://www.alberta.ca/visitor-services-innovation- fund.aspx
Economic Development Initiative	https://www.wd-deo.gc.ca/eng/11564.asp

Environment	Web
Alberta Community Resilience Program	http://aep.alberta.ca/water/programs-and- services/alberta-community-resilience- program/default.aspx
SD Tech Fund	https://www.sdtc.ca/en/apply/funds/
Alberta Innovates - Clean Energy (Advanced Hydrocarbons)	https://albertainnovates.ca/funding-advanced- hydrocarbons/
Alberta Innovates - Cross Sectoral Investments (Alberta Innovation Voucher and Micro-Voucher Programs)	https://albertainnovates.ca/funding- entrepreneurial-investments/alberta-innovation- voucher/
Alberta Innovates - Clean Technology Development (CTD) program	https://albertainnovates.ca/funding-clean- technology/climate-change-innovation-and- technology-framework-ccitf/#CTD
Alberta Innovates - Clean Technology Commercialization Program	https://albertainnovates.ca/funding-clean- technology/climate-change-innovation-and- technology-framework-ccitf/#CTD



Environment	Web
Alberta Innovates - Clean Technology Business Innovation (CTBI) Voucher Program	https://albertainnovates.ca/funding-clean- technology/climate-change-innovation-and- technology-framework-ccitf/#CTD
Alberta Innovates - Clean Technology Facilities Support Program	https://albertainnovates.ca/funding-clean- technology/climate-change-innovation-and- technology-framework-ccitf/#CTD
Alberta Innovates - Clean Technology Large-Scale Demonstration and Innovative Deployment Program	https://albertainnovates.ca/funding-clean- technology/climate-change-innovation-and- technology-framework-ccitf/#CTD
Alberta Innovates - Water and Land (Land and Biodiversity)	https://albertainnovates.ca/funding/water-and- land/land-and-biodiversity/
Alberta Innovates - Water and Land (Tailings Management)	https://albertainnovates.ca/funding/water-and- land/tailings-management/
GreenSTEM	https://www.alberta.ca/greenstem.aspx
Alberta Municipal Water/Wastewater Partnership (AMWWP)	http://www.transportation.alberta.ca/2719.htm
EcoAction Community Funding Program	http://www1.agric.gov.ab.ca/general/progserv.nsf/all/pgmsrv221
Bayer Crop Science Canada - Investing in Canadian Communities	https://www.cropscience.bayer.ca/Our- Company/Community-Investment.aspx